

# BOROUGH OF RIVERTON COUNTY OF BURLINGTON

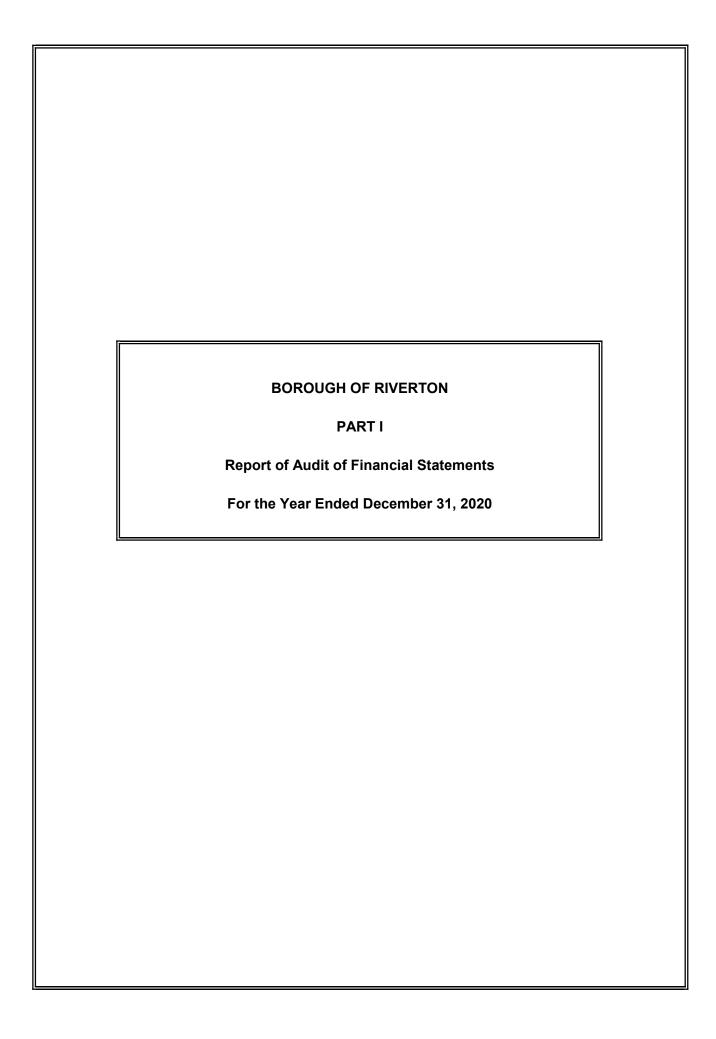
# TABLE OF CONTENTS

# PART I

	<b>Exhibits</b>	<b>Page</b>
Independent Auditor's Report		2
Report on Internal Control Over Financial Reporting and on Compliance and Other Matters Based on an Audit of Financial Statements Performed Accordance with Government Auditing Standards		5
<u>Financial Statements</u>		
Current Fund:		
Statement of Assets, Liabilities, Reserves and Fund Balance Regulatory Basis Statement of Operations and Changes in Fund Balance	A	7
- Regulatory Basis	A-1	9
Statement of Revenues - Regulatory Basis	A-2	10
Statement of Expenditures - Regulatory Basis	A-3	12
Trust Fund		
Statement of Assets, Liabilities, Reserves and Fund Balance Regulatory Basis	В	17
General Capital Fund		
Statement of Assets, Liabilities, Reserves and Fund Balance		
- Regulatory Basis	C	18
Statement of Operations and Changes in Fund Balance Regulatory Basis	C-1	19
<u>Public Assistance Fund</u> Statement of Assets, Liabilities and Reserves and Fund Balance Regulatory Basis	D	20
General Fixed Assets Account Group		
Statement of General Fixed Assets Group of Accounts	E	21
Notes to Financial Statements		22
Current Fund		
Statement of Cash - Collector/Treasurer	A-4	51
Schedule of Taxes Receivable and Analysis of Property Tax Levy	A-5	52
Schedule of Tax Title Liens	A-6	53
Schedule of Revenue Accounts Receivable	A-7	54
Schedule of Sewer Rent Receivable	A-8	55
Schedule of Due State of New Jersey -		
Senior Citizen and Veterans' Deductions	A-9	56
Statement of 2019 Appropriation Reserves and Reserve for Encumbrances	A-10	57
Schedule of Tax Overpayments	A-11	58
Schedule of Prepaid Taxes	A-12	58
Schedule of Sewer Rent Overpayments	A-13	59
Schedule of Due to State of NJ - UCC Fees	A-14	59
Schedule of County Taxes Payable	A-15	60
Schedule of Local District School Tax Payable	A-16	61

# Part I (Continued):

Federal and State Grant Fund		
Schedule of Federal and State Grants Receivable	A-17	62
Schedule of Reserve for Federal and State Grants - Unappropriated	A-18	63
Schedule of Reserve for Federal and State Grants - Appropriated	A-19	64
Trust Fund		
Schedule of Cash - Treasurer	B-1	66
Schedule of Reserve for Animal Control Fund Expenditures	B-2	67
Statement of Due to the State of NJ - Marriage Licenses	B-3	68
Statement of Payroll Deductions Payable	B-4	68
Schedule of Tax Title Lien Payable	B-5	69
Schedule of Reserve for Unemployment Claims	B-6	69
Schedule of Reserve for Flexible Spending Benefits	B-7	69
Schedule of Reserve for Developer's Escrow Deposits	B-8	70
Schedule of Reserve for Tax Sale Premiums	B-9	70
Schedule of Reserve for Shade Tree Commission	B-10	71
Schedule of Reserve for Environmental Fund	B-11	71
Schedule of Reserve for Veteran Affairs	B-12	71
Schedule of Reserve for Public Defender	B-13	72
Schedule of Reserve for Police Forfeited Property	B-14	72
Schedule of Reserve for Compensated Absences	B-15	72
Schedule of Reserve for POAA Funds	B-16	73
Schedule of Reserve for Outside Police	B-17	73
Schedule of Reserve for Dog Park	B-18	74
Schedule of Reserve for Uniform Fire Safety	B-19	74
General Capital Fund		
Schedule of Cash - Treasurer	C-2	76
Analysis of General Capital Cash and Investments	C-3	77
Schedule of Deferred Charges to Future Taxation - Funded	C-4	78
Schedule of Deferred Charges to Future Taxation - Unfunded	C-5	79
Statement of Grants Receivable	C-6	80
Schedule of General Serial Bonds	C-7	81
Schedule of Improvement Authorizations	C-8	82
Statement of Capital Improvement Fund	C-9	84
Statement of Bonds and Notes Authorized But Not Issued	C-10	85
Public Assistance Fund		
Schedule of Cash - Treasurer	D-1	87
<u>PART II</u>		
Schedule of Findings and Recommendations		
Schedule of Findings and Questioned Costs		89
Schedule of Financial Statement Findings		90
Schedule of Federal Awards and State Financial Assistance Findings		91
Summary Schedule of Prior Year Audit Findings		92
Officials in Office and Surety Bonds		93
Acknowledgment		93



# INVERSO & STEWART, LLC

#### **Certified Public Accountants**

651 Route 73 North, Suite 402 Marlton, New Jersey 08053 (856) 983-2244 Fax (856) 983-6674 E-Mail: rinverso@inversocpa.com -Member of-American Institute of CPAs New Jersey Society of CPAs

#### INDEPENDENT AUDITOR'S REPORT

The Honorable Mayor and Members of the Borough Council Borough of Riverton County of Burlington Riverton, New Jersey

#### Report on the Financial Statements

I have audited the accompanying statements of assets, liabilities, reserves and fund balance - regulatory basis of the various funds of the Borough of Riverton, in the County of Burlington, State of New Jersey, as of December 31, 2020 and 2019, and the related statements of operations and changes in fund balance - regulatory basis for the years then ended, and the related statement of revenues - regulatory basis, statement of expenditures - regulatory basis, and statement of general fixed assets group of accounts for the year ended December 31, 2020 and the related notes to the financial statements, which collectively comprise the Borough's basic financial statements as listed in the table of contents.

#### Management's Responsibility for the Financial Statements

Management is responsible for the preparation and fair presentation of these financial statements in accordance with the financial reporting provisions of the Division of Local Government Services, Department of Community Affairs, State of New Jersey. Management is also responsible for the design, implementation and maintenance of internal control relevant to the preparation and fair presentation of financial statements that are free from material misstatement, whether due to fraud or error.

#### Auditor's Responsibility

My responsibility is to express opinions on these financial statements based on my audit. I conducted my audit in accordance with auditing standards generally accepted in the United States of America; the standards applicable to financial audits contained in *Government Auditing Standards*, issued by the Comptroller General of the United States; and in compliance with audit requirements as prescribed by the Division of Local Government Services, Department of Community Affairs, State of New Jersey. Those standards require that I plan and perform the audit to obtain reasonable assurance about whether the financial statements are free of material misstatement.

An audit involves performing procedures to obtain audit evidence about the amounts and disclosures in the financial statements. The procedures selected depend on the auditor's judgment, including the assessment of the risks of material misstatement of the financial statements, whether due to fraud or error. In making those risk assessments, the auditor considers internal control relevant to the entity's preparation and fair presentation of the financial statements in order to design audit procedures that are appropriate in the circumstances, but not for the purpose of expressing an opinion on the effectiveness of the entity's internal control. Accordingly, I express no such opinion. An audit also includes evaluating the appropriateness of accounting policies used and the reasonableness of significant accounting estimates made by management, as well as evaluating the overall presentation of the financial statements.

I believe that the audit evidence I have obtained is sufficient and appropriate to provide a basis for my audit opinions.

#### Basis for Adverse Opinion on U.S. Generally Accepted Accounting Principles

As described in Note 1 of the financial statements, the financial statements are prepared by the Borough on the basis of the financial reporting provisions of the Division of Local Government Services, Department of Community Affairs, State of New Jersey, which is a basis of accounting other than accounting principles generally accepted in the United States of America, to meet the requirements of the State of New Jersey.

The effects on the financial statements of the variances between the regulatory basis of accounting described in Note 1 and accounting principles generally accepted in the United States of America, although not reasonably determinable, are presumed to be material.

#### Adverse Opinion on U.S. Generally Accepted Accounting Principles

In my opinion, because of the significance of the matter discussed in the "Basis for Adverse Opinion on U.S. Generally Accepted Accounting Principles" paragraph, the financial statements referred to above do not present fairly, in accordance with accounting principles generally accepted in the United States of America, the financial position of the Borough of Riverton, in the County of Burlington, State of New Jersey, as of December 31, 2020 and 2019, or the results of its operations and changes in fund balance for the years then ended.

#### Opinion on Regulatory Basis of Accounting

In my opinion, the financial statements referred to previously present fairly, in all material respects, the assets, liabilities, reserves and fund balance - regulatory basis of the various funds of the Borough of Riverton, in the County of Burlington, State of New Jersey, as of December 31, 2020 and 2019, and the results of its operations and changes in fund balance – regulatory basis of such funds for the years then ended, and the revenues - regulatory basis, expenditures - regulatory basis of the various funds, and general fixed assets, for the year ended December 31, 2020 in conformity with accounting principles and practices prescribed by the Division of Local Government Services, Department of Community Affairs, State of New Jersey as described in Note 1.

#### Other Information

My audits were conducted for the purpose of forming opinions on the financial statements that collectively comprise the Borough's basic financial statements. The supplemental financial statements presented for the various funds are presented for purposes of additional analysis as required by the Division of Local Government Services, Department of Community Affairs, State of New Jersey, and are not a required part of the basic financial statements

The supplementary financial statements presented for the various funds are the responsibility of management and were derived from and relate directly to the underlying accounting and other records used to prepare the financial statements. Such information has been subjected to the auditing procedures applied in the audit of the basic financial statements and certain additional procedures, including comparing and reconciling such information directly to the underlying accounting and other records used to prepare the basic financial statements or to the basic financial statements themselves, and other additional procedures in accordance with auditing standards generally accepted in the United States of America. In my opinion, the information described in the previous paragraph is fairly stated, in all material respects, in relation to the basic financial statements taken as a whole.

### Other Reporting Required by Government Auditing Standards

In accordance with Government Auditing Standards, I have also issued my report dated July 30, 2021 on my consideration of the Borough of Riverton's, in the County of Burlington, State of New Jersey, internal control over financial reporting and my tests of its compliance with certain provisions of laws, regulations, contracts and grant agreements and other matters. The purpose of that report is to describe the scope of my testing of internal control over financial reporting and compliance and the results of that testing, and not to provide an opinion on the internal control over financial reporting or on compliance. That report is an integral part of an audit performed in accordance with Government Auditing Standards in considering the Borough of Riverton's internal control over financial reporting and compliance.

Respectfully submitted,

INVERSO & STEWART, LLC
Certified Public Accountants

Robert P. Inverso

Certified Public Accountant Registered Municipal Accountant

Marlton, New Jersey July 30, 2021

# INVERSO & STEWART, LLC

#### **Certified Public Accountants**

651 Route 73 North, Suite 402 Marlton, New Jersey 08053 (856) 983-2244 Fax (856) 983-6674 E-Mail: rinverso@inversocpa.com -Member of-American Institute of CPAs New Jersey Society of CPAs

# REPORT ON INTERNAL CONTROL OVER FINANCIAL REPORTING AND ON COMPLIANCE AND OTHER MATTERS BASED ON AN AUDIT OF FINANCIAL STATEMENTS PERFORMED IN ACCORDANCE WITH GOVERNMENT AUDITING STANDARDS

#### INDEPENDENT AUDITOR'S REPORT

The Honorable Mayor and Members of the Borough Council Borough of Riverton County of Burlington Riverton, New Jersey

I have audited, in accordance with the auditing standards generally accepted in the United States of America: the standards applicable to financial audits contained in *Government Auditing Standards*, issued by the Comptroller General of the United States; and the audit requirements as prescribed by the Division of Local Government Services, Department of Community Affairs, State of New Jersey, the financial statements prepared on a regulatory basis of accounting prescribed by the Division of Local Government Services, Department of Community Affairs, State of New Jersey of the Borough of Riverton, in the County of Burlington, State of New Jersey, as of and for the year ended December 31, 2020, and the related notes to the financial statements, which collectively comprise the Borough's basic financial statements, and have issued my report thereon dated July 30, 2021. That report indicated that the Borough of Riverton's financial statements were not prepared in accordance with accounting principles generally accepted in the United States of America, but were prepared on a regulatory basis of accounting prescribed by the Division of Local Government Services, Department of Community Affairs, State of New Jersey.

#### Internal Control Over Financial Reporting

In planning and performing my audit of the financial statements, I considered the Borough of Riverton's internal control over financial reporting (internal control) to determine the audit procedures that are appropriate in the circumstances for the purpose of expressing my opinions on the financial statements, but not for the purpose of expressing an opinion on the effectiveness of the Borough's internal control. Accordingly, I do not express an opinion on the effectiveness of the Borough of Riverton's internal control.

A deficiency in internal control exists when the design or operation of a control does not allow management or employees, in the normal course of performing their assigned functions, to prevent, or detect and correct misstatements on a timely basis. A material weakness is a deficiency, or combination of deficiencies, in internal control, such that there is a reasonable possibility that a material misstatement of the entity's financial statements will not be prevented, or detected and corrected on a timely basis. A significant deficiency is a deficiency, or a combination of deficiencies, in internal control that is less severe than a material weakness, yet important enough to merit attention by those charged with governance.

My consideration of internal control was for the limited purpose described in the first paragraph of this section and was not designed to identify all deficiencies in internal control that might be material weaknesses or significant deficiencies. Given these limitations, during my audit I did not identify any deficiencies in internal control that I consider to be material weaknesses. However, material weaknesses may exist that have not been identified.

#### **Compliance and Other Matters**

As part of obtaining reasonable assurance about whether the Borough of Riverton's financial statements are free from material misstatement, I performed tests of its compliance with certain provisions of laws, regulations, contracts and grant agreements, noncompliance with which could have a direct and material effect on the determination of financial statement amounts. However, providing an opinion on compliance with those provisions was not an objective of my audit and, accordingly, I do not express such an opinion. The results of my tests disclosed no instances of noncompliance or other matters that are required to be reported under Government Auditing Standards or audit requirements as prescribed by the Division of Local Governments Services, Department of Community Affairs, State of New Jersey.

#### Purpose of this Report

The purpose of this report is solely to describe the scope of my testing of internal control and compliance and the results of that testing, and not to provide an opinion on the effectiveness of the Borough's internal control or on compliance. This report is an integral part of an audit performed in accordance with *Government Auditing Standards* and audit requirements as prescribed by the Division of Local Government Services, Department of Community Affairs, State of New Jersey in considering the Borough's internal control and compliance. Accordingly, this communication is not suitable for any other purpose.

Respectfully submitted,

INVERSO & STEWART, LLC
Certified Public Accountants

Robert P. Inverso

Certified Public Accountant Registered Municipal Accountant

Marlton, New Jersey July 30, 2021

**Current Fund** 

# Statement of Assets, Liabilities, Reserves and Fund Balance -- Regulatory Basis For the Years Ended December 31, 2020 and 2019

	Reference_	2020	2019
<u>ASSETS</u>	<u></u>	<u> 2020</u>	<u>2010</u>
Regular Fund:			
Cash - Treasurer	A-4	\$ 3,051,812.99	\$ 3,172,963.23
Cash - Collector's Change Fund		120.00	120.00
Total		3,051,932.99	3,173,083.23
Receivables and Other Assets with Full Reserves:			
Delinquent Property Taxes Receivable	A-5	122,665.19	160,083.36
Tax Title Liens Receivable	A-6	89,825.97	
Revenue Accounts Receivable	A-7	3,099.80	3,356.89
Sewer Rent Receivable	A-8	23,957.28	26,546.06
Due from Animal Control Fund	В	97.22	2,478.25
Due from Trust Other Fund	В	38,336.85	38,180.71
Due from Capital Fund	С		11,688.23
Total		277,982.31	242,333.50
Deferred Charges;			
Emergency Authorization (40A:4-47)			25,000.00
Total Regular Fund		3,329,915.30	3,440,416.73
Federal and State Grant Fund:			
Cash - Treasurer	A-4	24,819.30	8,389.29
Federal and State Grants Receivable	A-17	23,479.59	67,248.00
Due from Current Fund	Α	14,464.55	14,464.55
Due from Capital Fund	С	1,979.87	23,600.00
Total Federal and State Grant Fund		64,743.31	113,701.84
Total		\$ 3,394,658.61	\$ 3,554,118.57

(Continued)

#### **Current Fund**

# Statement of Assets, Liabilities, Reserves and Fund Balance -- Regulatory Basis For the Years Ended December 31, 2020 and 2019

			_
	Reference	<u>2020</u>	<u>2019</u>
LIABILITIES, RESERVES AND FUND BALANCE			
Regular Fund:			
Liabilities:			
Appropriation Reserves	A-3	\$ 213,205.96	\$ 247,596.66
Reserve for Encumbrances	A-3	33,394.28	82,964.49
Tax Overpayments	A-11	19,789.66	26,973.59
Prepaid Taxes	A-12	58,629.66	67,976.88
Sewer Rent Overpayments	A-13	1,906.20	1,553.10
Prepaid Sewer Rents	A-4	1,731.20	2,801.78
Due to Federal and State Grant Fund	Α	14,464.55	14,464.55
Due to Trust - Other Funds	В		30,000.00
Due to General Capital Fund	С	5,767.28	31,305.91
Due to State of NJ - Construction Code Fees	A-14	1,726.00	295.28
Due County for Added Taxes	A-15	6,181.75	1,655.55
Due to State of N.J. for Senior Citizen and			
Veteran Deductions	A-9	750.00	750.00
Local District School Tax Payable	A-16	1,956,072.47	1,901,678.95
Total Liabilities		2,313,619.01	2,410,016.74
Reserve for Receivables and Other Assets	А	277,982.31	242,333.50
Fund Balance	A-1	738,313.98	788,066.49
Total Regular Fund		3,329,915.30	3,440,416.73
Federal and State Grant Fund:			
Reserve for Encumbrances	A-19	-	1,480.76
Due to General Capital Fund	С		37,155.54
Unappropriated Reserves	A-18	-	7,156.27
Appropriated Reserves	A-19	64,743.31	67,909.27
Total Federal and State Grant Fund		64,743.31	113,701.84
Total		\$ 3,394,658.61	\$ 3,554,118.57

The accompanying Notes to Financial Statements are an integral part of this statement.

#### **Current Fund**

# Statement of Operations and Changes in Fund Balance -- Regulatory Basis For the Years Ended December 31, 2020 and 2019

	<u>2020</u>	<u>2019</u>
Revenue and Other Income Realized:		
Fund Balance Utilized	\$ 225,000.00	\$ 200,000.00
Miscellaneous Revenue Anticipated	947,456.00	995,312.06
Receipts from Delinquent Taxes	112,214.14	126,222.70
Receipts from Current Taxes	8,704,147.47	8,537,679.08
Nonbudget Revenues	24,633.82	24,080.03
Other Credits to Income:		
Interfunds Liquidated	14,166.48	
Unexpended Prior Year Appropriation Reserves and Encumbrances Payable	88,128.32	71,233.65
Total Revenue and Other Income Realized	10,115,746.23	9,954,527.52
Expenditures		
Operations Within "CAPS":		
Salaries and Wages	1,060,354.00	1,026,382.00
Other Expenses	1,614,673.00	1,571,579.00
Deferred Charges and Statutory Expenditures Within "CAPS"	257,748.00	227,564.00
Operations Excluded from "CAPS":		
Other Expenses	23,964.22	25,533.49
Capital Improvements	-	59,475.00
Municipal Debt Service Excluded from "CAPS"	220,746.04	222,072.92
Local District School Tax	5,621,675.00	5,500,888.00
County Taxes	1,134,156.73	1,111,279.41
Due County for Added Taxes	6,181.75	1,655.55
Prior Year Veteran/Senior Citizen	1,000.00	500.00
Prior Year Overpayments Created		3,263.81
Interfund Loans Made		
Total	9,940,498.74	9,750,193.18
Excess in Revenue	175,247.49	204,334.34
Adjustments to Income Before Surplus:		
Expenditures Included Above which are by Statute Deferred		
Charges to Budget of Succeeding Year		25,000.00
Excess in Revenue & Statutory Excess to Fund Balance	175,247.49	229,334.34
Fund Balance January 1	788,066.49	758,732.15
Total	963,313.98	988,066.49
Decreased by Utilization as Anticipated Revenue	225,000.00	200,000.00
Balance December 31	\$ 738,313.98	\$ 788,066.49

The accompanying Notes to Financial Statements are an integral part of this statement.

#### **Current Fund**

### Statement of Revenues -- Regulatory Basis For the Year Ended December 31, 2020

	<u>BUDGET</u>	SPECIAL NJS 40A:4-87	REALIZED	EXCESS (DEFICIT)
Fund Balance Anticipated	\$ 225,000.00	\$ -	\$ 225,000.00	\$ -
Miscellaneous Revenues:				
Licenses - Other	1,200.00		978.00	(222.00)
Fees and Permits - Other	900.00		750.00	(150.00)
Fines and Costs				
Municipal Court	77,000.00		42,158.02	(34,841.98)
Interest and Costs on Taxes	35,000.00		25,426.06	(9,573.94)
Interest on Investments and Deposits	7,500.00		15,410.60	7,910.60
Cell Tower Rental Fees	31,000.00		33,049.29	2,049.29
Sewer Rent Fees	465,944.00		506,254.53	40,310.53
Payments in Lieu of Taxes	9,000.00		15,171.78	6,171.78
Comcast Fees	9,400.00		9,422.50	22.50
Park Fees	3,500.00		3,125.00	(375.00)
Energy Receipts Taxes	230,577.00		230,577.00	
Uniform Construction Code Fees	30,000.00		24,231.00	(5,769.00)
Uniform Fire Safety Act	5,000.00		5,938.00	938.00
Reserve for Debt Service	20,000.00		20,000.00	
Miscellaneous Revenues Offset with Appropriations:				
Recycling Tonnage Grant	3,659.31		3,659.31	
Bulletproof Vest	401.38		401.38	
Drunk Driving Enforcement Grant	3,095.58		3,095.58	
Clean Communities		6,137.51	6,137.51	
Alcohol Education Rehab		666.83	666.83	
Body Armor		1,003.61	1,003.61	
Total	933,177.27	7,807.95	947,456.00	6,470.78
Receipts from Delinquent Taxes	131,000.00		112,214.14	(18,785.86)
Amount to be Raised by Taxes for Support of				
Municipal Budget - Local Tax for Municipal Purposes	2,062,044.90		2,123,374.89	61,329.99
Budget Totals	3,351,222.17	7,807.95	3,408,045.03	\$ 49,014.91
Nonbudget Revenues			24,633.82	
Total	\$ 3,351,222.17	\$ 7,807.95	\$ 3,432,678.85	

(Continued)

#### **Current Fund**

# Statement of Revenues -- Regulatory Basis For the Year Ended December 31, 2020

Analysis of Realized Revenue		
Allocation of Current Tax Collections:		
Revenue from Collections	\$	8,704,147.47
Allocated to School and County Taxes	,	6,762,013.48
Balance for Support of Municipal Budget Appropriations		1,942,133.99
Add Appropriation - Reserve for Uncollected Taxes		181,240.90
Amount for Support of Municipal Budget Appropriations	\$	2,123,374.89
Receipts from Delinquent Taxes:		
Delinquent Tax Collections	\$	112,214.14
		<u> </u>
Licenses - Other:		
Registrar of Vital Statistics	\$_	978.00
Total		978.00
Fees and Permits - Other:		
Street Opening Permits	\$	500.00
Vacant Property Registration Fees		250.00
Total	\$	750.00
Miscellaneous Revenue Not Anticipated:		
Application Fees		860.00
Zoning Variance Fees		350.00
Recycling		50.00
Food Truck Fee		400.00
Raffle		160.00
Fence/Sign Permits		1,397.00
Cat Licenses		35.00
Admin Fee - SC & Vet		430.00
Police Reports		766.55
Sewer Penalties		11,850.49
Insurance Dividend		7,033.03
DMV Inspections		400.00
Restitution		70.00
Snow Removal		172.50
Miscellaneous		659.25
Total	\$	24,633.82

#### **Current Fund**

# Statement of Expenditures -- Regulatory Basis For the Year Ended December 31, 2020

					Exp	pended			Unexpended
		Bu	dget After	Paid or				_	Balance
	<u>Budget</u>	<u>Mc</u>	<u>dification</u>	<u>Charged</u>	Enc	<u>cumbered</u>	<u>R</u>	eserved	<u>Canceled</u>
GENERAL APPROPRIATIONS:									
Operations Within "CAPS":									
General Government									
Mayor and Council									
Other Expenses	\$ 2,500.00	\$	2,500.00	\$ 2,164.47	\$	-	\$	335.53	\$ -
Borough Clerk									
Salaries and Wages	67,293.00		67,293.00	64,800.08				2,492.92	
Other Expenses	26,550.00		24,550.00	17,297.43		807.27		6,445.30	
Financial Administration:									
Salaries and Wages	56,846.00		56,846.00	54,740.67				2,105.33	
Other Expenses	5,850.00		5,850.00	5,311.99		111.81		426.20	
Audit Services									
Other Expenses	27,800.00		27,800.00	27,800.00				-	
Computerized Data Processing									
Other Expenses	15,000.00		15,000.00	14,474.90				525.10	
Collection of Taxes									
Salaries and Wages	30,728.00		27,728.00	25,852.09				1,875.91	
Other Expenses	5,485.00		5,485.00	4,504.18				980.82	
Assessment of Taxes									
Salaries and Wages	11,771.00		11,771.00	11,333.28				437.72	
Other Expenses	1,250.00		2,422.00	2,413.35				8.65	
Legal Services & Costs									
Other Expenses	20,000.00		21,000.00	19,437.44				1,562.56	
Engineer									
Other Expenses	3,000.00		4,600.00	2,355.00				2,245.00	
Economic Development									
Other Expenses	3,677.00		3,677.00	3,540.96				136.04	
Land Use Administration:	•		-	-					
Planning Board:									
Salaries and Wages	12,042.00		12,042.00	11,777.32				264.68	
Other Expenses	10,925.00		21,234.00	20,231.87		325.00		677.13	
·	•								(Continued)

#### **Current Fund**

# Statement of Expenditures -- Regulatory Basis For the Year Ended December 31, 2020

					Ex	pended			Unex	pended
		В	Sudget After	 Paid or						lance
	<u>Budget</u>	<u>N</u>	<u>//odification</u>	<u>Charged</u>	<u>En</u>	<u>cumbered</u>	Re	served	<u>Car</u>	<u>rceled</u>
Operations Within "CAPS" (Continued)										
General Government (Continued)										
Insurance:										
Liability Insurance	\$ 95,940.00	\$	96,430.00	\$ 96,430.00	\$	-	\$	-	\$	-
Worker Compensation	61,802.00		61,802.00	61,011.19				790.81		
Employees Group Insurance	347,751.00		351,751.00	348,753.09			:	2,997.91		
Public Safety:										
Police:										
Salaries and Wages	552,330.00		538,330.00	514,515.86			2	3,814.14		
Other Expenses	44,400.00		39,400.00	32,268.45		506.85	(	6,624.70		
Office of Emergency Management										
Other Expenses	250.00		250.00	-				250.00		
Fire Department										
Other Expenses	25,000.00		25,000.00	23,907.21		870.00		222.79		
Fire Official										
Salaries and Wages	5,684.00		5,684.00	5,357.89				326.11		
Other Expenses	1,840.00		1,840.00	1,727.97				112.03		
Public Works:										
Road Repairs and Maintenance										
Salaries and Wages	233,547.00		229,547.00	212,695.42			1	6,851.58		
Other Expenses	50,200.00		43,700.00	36,656.99		3,600.44	;	3,442.57		
Shade Tree Commission										
Other Expenses	45,000.00		50,712.00	48,306.50		1,938.75		466.75		
Solid Waste Collection										
Other Expenses	126,176.00		135,616.00	122,166.50		10,449.50	;	3,000.00		
Public Buildings and Grounds										
Other Expenses	26,000.00		23,500.00	21,092.12		356.21	:	2,051.67		
Vehicle Maintenance										
Other Expenses	32,500.00		32,500.00	31,117.79		249.62		1,132.59		
Registrar of Vital Statistics:										
Salaries and Wages	5,140.00		5,140.00	4,949.94				190.06		
Other Expenses	150.00		150.00	-				150.00		

#### **Current Fund**

# Statement of Expenditures -- Regulatory Basis For the Year Ended December 31, 2020

				Expended		Unexpended
		Budget After	Paid or			Balance
	<u>Budget</u>	<u>Modification</u>	<u>Charged</u>	<u>Encumbered</u>	Reserved	Canceled
Operations Within "CAPS" (Continued)	<del></del>		<del></del>			
General Government (Continued)						
Animal Control						
Other Expenses	5,000.00	\$ 5,000.00	\$ 3,768.00	\$ 175.00	\$ 1,057.00	\$ -
Parks and Recreation:						
Recreation Services:						
Other Expenses	18,000.00	15,500.00	15,078.59	309.55	111.86	
Celebration of Public Events:						
Other Expenses	1,800.00	1,800.00	473.65		1,326.35	
Utilities:						
Electricity	75,800.00	75,800.00	64,877.34	100.44	10,822.22	
Street Lighting	45,000.00	45,000.00	40,244.70		4,755.30	
Telephone	15,750.00	19,730.00	19,362.24		367.76	
Water	4,750.00	4,856.00	4,421.79	173.94	260.27	
Fire Hydrant Service	42,500.00	42,500.00	38,962.00		3,538.00	
Sewerage Processing:						
Salaries and Wages	36,000.00	67,375.00	65,180.46		2,194.54	
Other Expenses	216,275.00	184,437.00	177,533.21	3,890.48	3,013.31	
Gasoline	28,000.00	19,450.00	15,616.48	1,143.22	2,690.30	
Landfill and Solid Waste Disposal Costs - Landfill Fees	102,000.00	120,000.00	106,721.67	8,386.20	4,892.13	
Municipal Court:						
Other Expenses	90,000.00	82,704.00	435.60		82,268.40	
Public Defender (P.L. 1997, c 256)						
Salaries and Wages	4,000.00	4,000.00	4,000.00		-	
Construction Code Office:						
Salaries and Wages	34,598.00	34,598.00	28,475.41		6,122.59	
Other Expenses	1,127.00	1,127.00	323.00		804.00	
Total Operations - Within "CAPS"	2,675,027.00	2,675,027.00	2,434,466.09	33,394.28	207,166.63	-
Detail:						
Salaries and Wages	1,049,979.00	1,060,354.00	1,003,678.42	-	56,675.58	-
Other Expenses	1,625,048.00	1,614,673.00	1,430,787.67	33,394.28	150,491.05	-

#### **Current Fund**

# Statement of Expenditures -- Regulatory Basis For the Year Ended December 31, 2020

						Expe	ended			Unex	pended
			Budget After		Paid or					Ва	lance
	<u>Budget</u>		<u>Modification</u>	<u>(</u>	<u>Charged</u>	<u>Encu</u>	<u>ımbered</u>	Res	served	<u>Car</u>	nceled
Municipal - Within "CAPS":											
DEFERRED CHARGES											
Emergency Authorizations	\$ 25,000	.00	\$ 25,000.00	\$	25,000.00	\$	-	\$	-	\$	-
STATUTORY EXPENDITURES:											
Contribution to:											
Social Security System (O.A.S.I.)	52,116	.00	52,116.00		46,077.72		-	(	3,038.28		-
Police & Fireman's Retirement System	120,217	.00	120,217.00		120,216.40				0.60		
Public Employees' Retirement System	60,415	.00	60,415.00		60,414.55				0.45		
Total Deferred Charges and Statutory Expenditures -											
Municipal Within "CAPS"	257,748	.00	257,748.00		251,708.67		-	(	6,039.33		-
Total General Appropriations -											
For Municipal Purposes Within "CAPS"	2,932,775	.00_	2,932,775.00	2	,686,174.76	33	3,394.28	213	3,205.96		-
Operations Excluded from "CAPS":											
Aid To Library (N.J.S.A.40:54-35)	9,000	.00	9,000.00		9,000.00				-		
Public and Private Programs Offset By Revenues:											
Body Armor Grant (C.159 \$1,003.61)		-	1,003.61		1,003.61				-		
Bullet Proof Vest	401	.38	401.38		401.38				-		
Recycling Tonnage Grant	3,659	.31	3,659.31		3,659.31				-		
Drunk Driving Enforcement Grant	3,095	.58	3,095.58		3,095.58				-		
Alcohol Education Rehab (C.159 \$666.83)		-	666.83		666.83				-		
Clean Communities Grant (C.159 \$6,137.51)			6,137.51		6,137.51						
Total Operations - Excluded From "CAPS"	16,156	.27	23,964.22		23,964.22		-				-
Detail:											
Other Expenses	16,156	.27	23,964.22		23,964.22		-				-
Capital Improvements - Excluded From "CAPS"											
Capital Improvement Fund			_						_		
Total Capital Improvements - Excluded From "CAPS"											

#### **Current Fund**

# Statement of Expenditures -- Regulatory Basis For the Year Ended December 31, 2020

				Expended		Unexpended
		Budget After	Paid or			Balance
	<u>Budget</u>	<u>Modification</u>	<u>Charged</u>	<b>Encumbered</b>	Reserved	<u>Canceled</u>
Municipal Debt Service - Excluded From "CAPS"						
Payment of Bond Principal	\$ 130,000.00	\$ 130,000.00	\$ 130,000.00	\$ -	\$ -	\$ -
Interest on Bonds	91,050.00	91,050.00	90,746.04		-	303.96
Total Municipal Debt Service - Excluded From "CAPS"	221,050.00	221,050.00	220,746.04		<u> </u>	303.96
Total General Appropriations for Municipal						
Purposes Excluded From "CAPS"	237,206.27	245,014.22	244,710.26	-	-	303.96
Subtotal General Appropriations	3,169,981.27	3,177,789.22	2,930,885.02	33,394.28	213,205.96	303.96
Reserve for Uncollected Taxes	181,240.90	181,240.90	181,240.90			
TOTAL GENERAL APPROPRIATIONS	\$ 3,351,222.17	\$ 3,359,030.12	\$ 3,112,125.92	\$ 33,394.28	\$ 213,205.96	\$ 303.96
Original Budget		\$ 3,351,222.17				
Emrgency Appropriation		-				
Amended by NJS 40A:4-87		7,807.95				
		\$ 3,359,030.12				
	Expended - Paid or	Charged:				
	Reserve for State	Grants	\$ 14,964.22			
	Reserve for Uncol	lected Taxes	181,240.90			
	Deferred Charges		25,000.00			
	Disbursed		2,890,920.80			
	Total		\$ 3,112,125.92			

The accompanying Notes to Financial Statements are an integral part of this statement.

Statement of Assets, Liabilities, Reserves and Fund Balance -- Regulatory Basis
For the Years Ended December 31, 2020 and 2019

**Trust Fund** 

	Reference	2020	<u>2019</u>
<u>ASSETS</u>			
Animal Control Fund:			
Cash - Treasurer	B-1	\$ 610.82	\$ 2,894.45
Other Funds:			
Cash - Treasurer	B-1	302,865.46	298,115.48
Due from Current Fund	Α	-	30,000.00
Total Other Funds		302,865.46	328,115.48
Total		\$ 303,476.28	\$ 331,009.93
LIABILITIES AND RESERVES			
Dog License Fund:			
Due to Current Fund	Α	\$ 97.22	\$ 2,478.25
Due to State		7.60	20.20
Reserve for Dog Fund Expenditures	B-2	506.00	396.00
Total Dog License Fund		610.82	2,894.45
Other Funds:			
Due State of New Jersey:			
Marriage License Fees	B-3	75.00	50.00
Due to Current Fund	Α	38,336.85	38,180.71
Payroll Deductions Payable	B-4	582.07	162.40
Tax Title Lien Redemption Payable	B-5	-	-
Reserve for Unemployment Compensation Trust	B-6	20,287.79	18,256.59
Reserve for Flexible Spending Account	B-7	309.13	470.09
Reserve for Developers Escrow Fund	B-8	87,362.68	81,881.18
Reserve for Tax Sale Premiums	B-9	41,284.14	78,507.32
Reserve for Shade Tree Commission	B-10	4,763.79	763.79
Reserve for Environmental Fund	B-11	5,161.38	5,161.38
Reserve for Veterans Affairs Fund	B-12	1,075.12	1,075.12
Reserve for Public Defender	B-13	5,479.09	2,539.09
Reserve for Police Forfeited Property	B-14	2,311.94	9,138.88
Reserve for Compensated Absences	B-15	30,000.00	30,000.00
Reserve for POAA Funds	B-16	207.02	368.68
Reserve for Off Duty Police	B-17	59,359.75	58,688.75
Reserve for Dog Park	B-18	4,040.00	-
Reserve for Uniform Fire Safety	B-19	2,229.71	2,871.50
Total Other Funds		302,865.46	328,115.48
Total		\$ 303,476.28	\$ 331,009.93

The accompanying Notes to Financial Statements are an integral part of this statement.

#### **General Capital Fund**

# Statement of Assets, Liabilities, Reserves and Fund Balance -- Regulatory Basis For the Years Ended December 31, 2020 and 2019

	<u>Reference</u>	<u>2020</u>	<u>2019</u>
<u>ASSETS</u>			
Cash	C-2, C-3	\$ 406,766.11	\$ 551,355.25
Due from Current Fund	Α	5,767.28	31,305.91
Due from Federal and State Grant Fund Deferred Charges to Future Taxation:	А		37,155.54
Funded	C-4	1,730,000.00	1,860,000.00
Unfunded	C-5	795,549.00	516,448.32
Grants Receivable	C-6	10,500.00	10,500.00
Total		\$ 2,948,582.39	\$ 3,006,765.02
LIABILITIES, RESERVES  AND FUND BALANCE			
Serial Bonds Payable	C-7	\$ 1,730,000.00	\$ 1,860,000.00
Due to Current Fund	Α		11,688.23
Due to Federal and State Grant Fund	Α	1,979.87	23,600.00
Improvement Authorizations:			
Funded	C-8	281,339.29	409,000.31
Unfunded	C-8	679,214.39	433,673.66
Encumbrances Payable	C-8	20,049.99	65,567.18
Capital Improvement Fund	C-9	17,860.76	40,256.76
Reserve for Debt		138,528.41	144,500.00
Fund Balance	C-1	79,609.68	18,478.88
Total		\$ 2,948,582.39	\$ 3,006,765.02

#### **General Capital Fund**

# Statement of Operations and Changes in Fund Balance -- Regulatory Basis For the Year Ended December 31, 2020

Balance December 31, 2019	\$ 18,478.88
Increased by: Cancelation of Improvement Authorizations	61,130.80
Balance December 31, 2020	\$ 79,609.68

# BOROUGH OF RIVERTON PUBLIC ASSISTANCE FUND

# Statement of Assets, Liabilities, Reserve and Fund Balance -- Regulatory Basis For the Years Ended December 31, 2020 and 2019

<u>ASSETS</u>	<u>Reference</u>	<u>2020</u>	<u>2019</u>
Cash	D-1	\$ 743.49	\$ 740.68
Total		\$ 743.49	\$ 740.68
LIABILITIES AND RESERVES			
Reserve for Public Assistance		\$ 743.49	\$ 740.68

The accompanying Notes to Financial Statements are an integral part of this statement.

#### **ACCOUNT GROUP**

# Statement of General Fixed Assets Group of Accounts For the Year Ended December 31, 2020

	С	Balance December 31, 2019	<u>Additions</u>	<u>Retir</u>	<u>ements</u>	C	Balance ecember 31, 2020
General Fixed Assets:							
Land Buildings Land and Building Improvements Equipment Vehicles	\$	147,405.00 1,580,688.90 643,954.54 680,644.70 2,399,993.14	\$ - 137,210.00 47,500.00	\$	-	\$	147,405.00 1,580,688.90 643,954.54 817,854.70 2,447,493.14
Total General Fixed Assets	_\$	5,452,686.28	\$ 184,710.00	\$		\$	5,637,396.28
Total Investment in General Fixed Assets	_\$	5,452,686.28	\$ 184,710.00	\$		\$	5,637,396.28

The accompanying Notes to Financial Statements are an integral part of this statement.

#### NOTE 1. SUMMARY OF SIGNIFICANT ACCOUNTING POLICIES

**Description of Financial Reporting Entity -** The Borough of Riverton (hereafter referred to as the "Borough") is located in the western portion of the County of Burlington, State of New Jersey. The present population according to the 2020 census is 2,686.

The Borough was incorporated in 1893 and is governed by a Mayor/Council form of government which consists of seven members elected at large by the voters. The Mayor is elected by the voters to a four-year term and acts as the Chief Executive Officer of the Borough. Each of the six members of the Borough Council is elected to serve three-year terms that are staggered. The legislative powers rest with the Borough Council. The Borough Clerk, Borough Treasurer and Borough Chief Financial Officer are appointed by the Borough Council and monitor the daily administrative and financial responsibilities, including but not limited to, staffing and personnel issues and budget preparation and implementation.

Component Units – GASB Statement No. 14, *The Financial Reporting Entity* and GASB Statement No. 39, *Determining Whether Certain Organizations are Component Unit,* provide guidance that all entities associated with a primary government are potential component units and should be evaluated for inclusion in the financial reporting entity. A primary government is financially accountable not only for the organizations that make up its legal entity, but also for legally separate organizations that meet the criteria established by GASB Statements No. 14 and No. 39. In addition, GASB Statement No. 61, provides additional guidance for organizations that do not meet the financial accountability criteria for inclusion as component units but that nevertheless should be included because the primary government's management determines that it would be misleading to exclude them. GASB Statement No. 80, *Blending Requirements for Certain Component Units* - an Amendment of GASB Statement No. 14 amends the blending requirements for the financial statement presentation of component units of all state and local governments. The additional criteria requires the blending of a component unit incorporated as a not-for-profit corporation in which the primary government is the sole corporate member. There were no additional entities required to be included in the reporting entity under the criteria as described above. Furthermore, the Borough is not includable in any other reporting entity on the basis of such criteria.

Basis of Accounting, Measurement Focus and Basis of Presentation - The financial statements of the Borough contain all funds and account groups in accordance with the "Requirements of Audit" as promulgated by the State of New Jersey, Department of Community Affairs, Division of Local Government Services. The principles and practices established by the "Requirements" are designed primarily for determining compliance with legal provisions and budgetary restrictions and as a means of reporting on the stewardship of public officials with respect to public funds. Generally, the financial statements are presented using the flow of current financial resources measurement focus and modified accrual basis of accounting with minor exceptions as mandated by these "Requirements". In addition, the prescribed accounting principles previously referred to differ in certain respects from accounting principles generally accepted in the United States of America applicable to local government units. The more significant differences are explained in this Note.

In accordance with the "Requirements", the Borough accounts for its financial transactions through the use of separate funds which are described as follows.

**Current Fund** - The Current Fund accounts for resources and expenditures for governmental operations of a general nature, including Federal and State grant funds.

**Trust Funds** - The various Trust Funds account for receipts, custodianship and disbursement of funds in accordance with the purpose for which each reserve was created.

**General Capital Fund** - The General Capital Fund accounts for receipt and disbursement of funds for the acquisition of general capital facilities, other than those acquired in the Current Fund.

#### NOTE 1. SUMMARY OF SIGNIFICANT ACCOUNTING POLICIES (CONTINUED)

**Budgets and Budgetary Accounting** - The Borough must adopt an annual budget for its current fund in accordance with N.J.S.A. 40A:4 et seq. N.J.S.A. 40A:4-5 requires the governing body to introduce and approve the annual municipal budget no later than February 10 of each year. At introduction, the governing body shall fix the time and place for a public hearing on the budget and must advertise the time and place at least ten days prior to the hearing in a newspaper published and circulating in the Borough. The public hearing must not be held less than twenty-eight days after the date the budget was introduced. After the hearing has been held, the governing body may, by majority vote, adopt the budget or may amend the budget in accordance with N.J.S.A. 40A:4-9. Amendments to the adopted budgets, if any, are detailed in the statements of revenues and expenditures.

An extension of the statutory dates for introduction, approval and adoption of the municipal budget may be granted by the Director of the Division of Local Government Services, with the permission of the Local Finance Board.

Budgets are adopted on the same basis of accounting utilized for the preparation of the Borough's financial statements.

Cash, Cash Equivalents and Investments - Cash and cash equivalents, for all funds, include petty cash, change funds, cash on deposit with public depositories. All certificates of deposit are recorded as cash regardless of the date of maturity. Investments are stated at cost. Consequently, unrealized gain or loss on investments has not been recorded in accordance with Governmental Accounting Standards Board Statement No. 31. New Jersey municipal units are required by N.J.S.A. 40A:5-14 to deposit public funds in a bank or trust company having its place of business in the State of New Jersey and organized under the laws of the United States or of the State of New Jersey or in the New Jersey Cash Management Fund. N.J.S.A. 40A:5-15.1 provides a list of investments which may be purchased by New Jersey municipal units. In addition, other State statutes permit investments in obligations issued by local utilities and other state agencies.

N.J.S.A. 17:9-41 et seq. establishes the requirements for the security of deposits of governmental units. The statute requires that no governmental unit shall deposit public funds in a public depository unless such funds are secured in accordance with the Governmental Unit Deposit Protection Act ("GUDPA"), a multiple financial institutional collateral pool, which was enacted in 1970 to protect governmental units from a loss of funds on deposit with a failed banking institution in New Jersey. Public depositories include State or federally chartered banks, savings banks or associations located in or having a branch office in the State of New Jersey, the deposits of which are federally insured. All public depositories must pledge collateral, having a market value at least equal to five percent of the average daily balance of collected public funds, to secure the deposits of governmental units. If a public depository fails, the collateral it has pledged, plus the collateral of all other public depositories, is available to pay the amount of their deposits to the governmental units.

The cash management plan adopted by the Borough requires it to deposit funds in public depositories protected from loss under the provisions of the Act.

**Interfunds** - Interfund receivables and payables that arise from transactions between funds are recorded by all funds affected by such transactions in the period in which the transaction is executed. Interfund receivables in the Current Fund are recorded with offsetting reserves which are created by charges to operations. Income is recognized in the year the receivables are liquidated. Interfund receivables in the other funds are not offset by reserves.

**Inventories of Supplies -** The costs of inventories of supplies for all funds are recorded as expenditures at the time individual items are purchased. The costs of inventories are not included on the various statements of assets, liabilities, reserves and fund balances.

#### NOTE 1. SUMMARY OF SIGNIFICANT ACCOUNTING POLICIES (CONTINUED)

General Fixed Assets - Accounting for Governmental Fixed Assets, as required by N.J.A.C. 5:30-5.6, differs in certain respects from accounting principles generally accepted in the United States of America. In accordance with the regulations, all local units, including municipalities, must maintain a general fixed assets reporting system that establishes and maintains a physical inventory of nonexpendable, tangible property as defined and limited by the U.S. Office of Management and Budget Circular A-87 (Attachment B, Section 19), except that the useful life of such property is at least five years. The Borough has adopted a capitalization threshold of \$5,000 the maximum amount allowed by the Circular.

Generally, assets are valued at historical cost; however, assets acquired prior to December 31, 1985 are valued at actual historical cost or estimated historical cost. Donated general fixed assets are recorded at their estimated fair market value on the acquisition date. Donated general fixed assets are recorded at their estimated fair market value on the acquisition date. Interest costs relative to the acquisition of general fixed assets are recorded as expenditures when paid. Public domain ("infrastructure") general fixed assets consisting of certain improvements, such as roads, bridges, curbs and gutters, streets and sidewalks and drainage systems are not capitalized. Expenditures for construction in progress are recorded in the Capital Funds until such time as the construction is completed and put into operation. The Borough is required to maintain a subsidiary ledger detailing fixed assets records to control additions, retirements and transfers of fixed assets. In addition, a Statement of General Fixed Assets, reflecting the activity for the year, must be included in the Borough's basic financial statements.

The regulations require that general fixed assets, whether constructed or acquired through purchase, grant or gift be included in the aforementioned inventory. In addition, property management standards must be maintained that includes accurate records indicating asset description, source, ownership, acquisition cost and date, the percentage of Federal participation (if any), and the location, use, and condition of the asset. Periodically, physical inventories must be taken and reconciled with these records. Lastly, all fixed assets must be adequately controlled to safeguard against loss, damage or theft. No depreciation of general fixed assets is recorded.

**Foreclosed Property** - Foreclosed property is recorded in the Current Fund at the assessed valuation when such property was acquired and is fully reserved. Ordinarily it is the intention of the municipality to resell foreclosed property in order to recover all or a portion of the delinquent taxes or assessments and to return the property to a taxpaying basis. For this reason, the value of foreclosed property has not been included in the General Fixed Assets Account Group. If such property is converted to a municipal use, it will be recorded in the General Fixed Assets Account Group.

**Deferred Charges** - The recognition of certain expenditures is deferred to future periods. These expenditures, or deferred charges, are generally overexpenditures of legally adopted budget appropriations or emergency appropriations made in accordance with N.J.S.A. 40A:4-46 et seq. Deferred charges are subsequently raised as items of appropriation in budgets of succeeding years.

Liens Sold for Other Governmental Units - Liens sold on behalf of other governmental units are not recorded on the records of the Borough until such liens are collected. Upon their collection, such liens are recorded as a liability due to the governmental unit net of the costs of the initial sale. The related costs of sale are recognized as revenue when received.

**Fund Balance** - Fund Balance included in the Current Fund represent amounts available for anticipation as revenue in future years' budgets, with certain restrictions.

**Appropriation Reserves** - Appropriation reserves covering unexpended appropriation balances are automatically created at year end and recorded as liabilities, except for amounts which may be canceled by the governing body. Appropriation reserves are available, until lapsed at the close of the succeeding year, to meet specific claims, commitments or contracts incurred during the preceding fiscal year. Lapsed appropriation reserves are recorded as income.

#### NOTE 1. SUMMARY OF SIGNIFICANT ACCOUNTING POLICIES (CONTINUED)

Compensated Absences and Postemployment Benefits - Compensated absences for vacation and sick leave are recorded and provided for in the annual budget in the year in which they are paid, on a pay-as-you-go basis. Likewise, no accrual is made for postemployment benefits, if any, which are also funded on a pay-as-you-go basis.

Revenues - Revenues are recorded when received in cash except for certain amounts which are due from other governmental units. Revenue from Federal and State grants are realized when anticipated as such in the Borough's budget. Receivables for property taxes are recorded with offsetting reserves on the statement of assets, liabilities, reserves and fund balance of the Borough's Current Fund; accordingly, such amounts are not recorded as revenue until collected. Other amounts that are due the Borough which are susceptible to accrual are also recorded as receivables with offsetting reserves and recorded as revenue when received.

**Property Tax Revenues -** Property tax revenues are collected in quarterly installments due February 1, May 1, August 1, and November 1. The amount of tax levied includes not only the amount required in support of the Borough's annual budget, but also the amounts required in support of the budgets of the Riverton Borough School District and the County of Burlington. Unpaid property taxes are subject to tax sale in accordance with the statutes.

**School Taxes** - The Borough is responsible for levying, collecting and remitting school taxes for the Riverton Borough School District. Operations is charged for the full amount required to be raised from taxation to operate the local school district for the period from July 1 to June 30, increased by the amount deferred at December 31, 2019 and decreased by the amount deferred at December 31, 2020.

**County Taxes -** The Borough is responsible for levying, collecting and remitting county taxes for the County of Burlington. Operations is charged for the amount due the County for the year, based upon the ratables required to be certified to the County Board of Taxation by January 10 of the current year. In addition, operations is charged for the County share of Added and Omitted Taxes certified to the County Board of Taxation by October 10 of the current year and due to be paid to the County by February 15 of the following year.

Reserve for Uncollected Taxes - The inclusion of the "Reserve for Uncollected Taxes" appropriation in the Borough's annual budget protects the Borough from taxes not paid currently. The Reserve, the minimum amount of which is determined on the percentage of collections experienced in the immediate preceding year, with certain exceptions, is required to provide assurance that cash collected in the current year will provide sufficient cash flow to meet expected obligations.

**Expenditures** - Expenditures are recorded on the "budgetary" basis of accounting. Generally, expenditures are recorded when paid. However, for charges to amounts appropriated for "other expenses", an amount is encumbered through the issuance of a numerically controlled purchase order or when a contract is executed in accordance with N.J.A.C. 5:30-5.2. When encumbered charges are paid, the amount encumbered is simultaneously liquidated in its original amount. Outstanding encumbrances are offset by an account entitled "Reserve for Encumbrances". The reserve is classified as a cash liability under New Jersey municipal accounting. At December 31, this reserve represents the portion of appropriation reserves that has been encumbered and is subject to the same statutory provisions as appropriation reserves.

**Expenditures** - Appropriations for principal payments on outstanding general capital bonds and notes are provided on the cash basis; interest on general capital indebtedness is also on the cash basis.

**Long-Term Debt** - Long-Term Debt, relative to the acquisition of capital assets, is recorded as a liability in the General Capital Fund. Where an improvement is a "local improvement", i.e. assessable upon completion, long-term debt associated with that portion of the cost of the improvement to be funded by assessments is transferred to the Trust Fund upon the confirmation of the assessments or when the improvement is fully and permanently funded.

#### NOTE 1. SUMMARY OF SIGNIFICANT ACCOUNTING POLICIES (CONTINUED)

**Interest on Delinquent Taxes** – It is the policy of the Borough to collect interest for the nonpayment of taxes or assessments on or before the date when they would become delinquent. The Tax Collector is authorized to charge eight percent (8%) per annum on the first \$1,500 of taxes becoming delinquent after due date and eighteen percent (18%) per annum on any amount of taxes in excess of \$1,500 becoming delinquent after the due date and if a delinquency is in excess of \$10,000 and remains in arrears beyond December 31st, an additional penalty of six percent (6%) shall be charged against the delinquency. There is a ten (10) day grace period.

Comparative Data – Comparative total data for the prior year have been presented in the accompanying statements of assets, liabilities, reserves and fund balance and statement of operations in order to provide an understanding of changes in the Borough's financial position. However, comparative (i.e., presentation of prior year totals by fund type) data have not been presented in the statement of revenues – regulatory basis and the statement of expenditures – regulatory basis since their inclusion would make the statements unduly complex and difficult to read.

#### NOTE 2. CASH AND CASH EQUIVALENTS

Custodial Credit Risk Related to Deposits – Custodial credit risk refers to the risk that, in the event of a bank failure, the Municipality's deposits may not be recovered. Although the Municipality does not have a formal policy regarding custodial credit risk, N.J.S.A. 17:9-41 et seq. requires that governmental units shall deposit public funds in public depositories protected from loss under the provisions of the Governmental Unit Deposit Protection Unit. Under the Act, the first \$250,000 of governmental deposits in each insured depository is protected by the Federal Deposit Insurance Corporation (FDIC). Public funds owned by the municipality in excess of FDIC insured amounts are protected by GUDPA.

However, GUDPA does not protect intermingled trust funds such as salary withholdings or funds that may pass to the Municipality relative to the happening of a future condition. Such funds are shown as uninsured and uncollateralized. Of the Municipality's amount on deposit of \$3,807,915 as of December 31, 2020, \$250,000 was insured under FDIC and the remaining balance of \$3,557,915 was collateralized under GUDPA.

#### **NOTE 3. PROPERTY TAXES**

The following is a comparison of certain statistical information relative to property taxes and property tax collections for the current and previous four years ending December 31.

Comparative Schedule of Tax Rates	<u>2020</u>	<u>2019</u>	<u>2018</u>	<u>2017</u>	<u>2016</u>
Total Tax Rate without Business					
Improvement District Tax Rate	\$ 3.653	\$ 3.590	\$ 3.549	\$ 3.478	\$ 3.338
Apportionment of Tax Rate:					
Municipal	0.854	0.854	0.854	0.854	0.837
County	0.471	0.461	0.464	0.462	0.444
Local School	2.328	2.275	2.231	2.162	2.057

# NOTE 3. PROPERTY TAXES (CONTINUED)

#### **Assessed Valuation**

2020	\$ 241,399,700
2019	241,706,486
2018	241,732,686
2017	242,009,500
2016	242, 142, 400

#### **Comparison of Tax Levies and Collections**

<u>Year</u>	Year Tax Levy		Tax Levy Collections				Percentage of Collections
2020	\$	8,866,296	\$	8,704,147	98.17%		
2019		8,690,155		8,537,679	98.25%		
2018		8,590,771		8,442,600	98.27%		
2017		8,430,137		8,280,944	98.23%		
2016		8,084,743		7,928,080	98.06%		

#### **Delinquent Taxes and Tax Title Liens**

<u>Year</u>	ax Title Liens	elinquent Taxes	De	Total elinquent	Percentage of Tax Levy
2020	\$ 89,826	\$ 122,665	\$	212,491	2.40%
2019	-	160,083		160,083	1.84%
2018	-	137,904		137,904	1.60%
2017	-	142,793		142,793	1.69%
2016	_	157,964		157,964	1.95%

There were no tax title liens receivables on December 31, of the current year and previous four years.

# NOTE 4. PROPERTY ACQUIRED BY TAX TITLE LIEN LIQUIDATION

The value of property acquired by liquidation of tax title liens on December 31, on the basis of the last assessed valuation of such properties, for the current and previous four years was as follows:

<u>Year</u>	Amo	Amount					
2020	\$	_					
2019		_					
2018		-					
2017		_					
2016		-					

#### NOTE 5. SEWER UTILITY SERVICE CHARGES

The following is a five-year comparison of sewer utility service charges (rents) and collections for the current and previous four years.

	Bal	ance Begin	ning of	Year	Cash						
<u>Year</u>	Rec	eivables	Lie	ens		Levy		Total	Co	ollections	<u>Percentage</u>
2020	\$	26,546	\$	=	\$	503,666	\$	530,212	\$	506,255	95.48%
2019		30,492		-		498,583		529,075		502,529	94.98%
2018		26,974		-		443,898		470,872		440,380	93.52%
2017		45,594		-		449,456		495,050		468,076	94.55%
2016		29,817		-		445,300		475,117		429,524	90.40%

#### NOTE 6. FUND BALANCES APPROPRIATED

The following schedule details the amount of fund balances available at the end of the current year and four previous years and the amounts utilized in the subsequent year's budgets.

<u>Year</u>	Balance December 31,		ed in Budget ucceeding Year	Percentage of Fund Balance Used
<b>Current Fund</b>				
2020	\$ 738,314	\$	205,000	27.77%
2019	788,066		225,000	28.55%
2018	758,732		200,000	26.36%
2017	717,326		185,000	25.79%
2016	583,651		150,000	25.70%

#### NOTE 7. INTERFUND RECEIVABLES AND PAYABLES

The following interfund balances were recorded on the various statements of assets, liabilities, reserves and fund balances as of December 31, 2020:

Fund	Interfund Receivables		Interfund Payables		
Current Fund	\$	38,434	\$	20,232	
Federal and State Grant Fund		16,445		-	
Trust Fund:					
Animal Control Fund		-		97	
Other Trust Funds		-		38,337	
General Capital Fund		5,767		1,980	
	\$	60,646	\$	60,646	

#### NOTE 8. PENSION PLANS

Substantially all of the Borough's employees participate in one of the following pension plans which have been established by State statute, and are administered by the New Jersey Division of Pensions and Benefits (Division): the Police and Firemen's Retirement System (PFRS), the Public Employees' Retirement System (PERS) or the Defined Contribution Retirement Program (DCRP). Each plan has a Board of Trustees that is primarily responsible for its administration. The Division issues a publicly available financial report that includes financial statements and required supplementary information. That report may be obtained by writing to or at the following website: the State of New Jersey, Division of Pensions and Benefits. P.O. Box 295, Trenton, New Jersey, 08625-0295, https://www.state.nj.us/treasury/pensions/financial-reports.shtml

*Plan Description* - The Police and Firemen's Retirement System is a cost sharing multiple-employer defined benefit pension plan which was established as of July 1, 1944. The PFRS provides retirement, death and disability, and medical benefits to certain qualified members. Membership in the PFRS is mandatory for substantially all full-time police and firemen of the Borough.

Vesting and Benefit Provisions – The vesting and benefit provisions are set by N.J.S.A. 43:16A. PFRS provides retirement, death and disability benefits. All benefits vest after ten years of service, except disability benefits, which vest after four years of service.

The following represents the membership tiers for PFRS:

Tier	Definition
1	Members who were enrolled prior to May 22, 2010
2	Members who were eligible to enroll on or after May 22, 2010 and prior to June 28, 2011
3	Members who were eligible to enroll on or after June 28, 2011

Service retirement benefits are available at age 55 and are generally determined to be 2% of final compensation for each year of creditable service up to 30 years plus 1% for each year of service in excess of 30 years. Members may seek special retirement after achieving 25 years of creditable service, in which benefits would equal 65% (tiers 1 and 2 members) and 60% (tier 3 members) of final compensation plus 1% for each year of creditable service over 25 years, but not to exceed 30 years. Members may elect deferred retirement benefits after achieving ten years of service, in which case benefits would begin at age 55 equal to 2% of final compensation for each year of service.

Contributions - The contribution requirements of plan members are determined by N.J.S.A. 43:16A and requires contributions by active members and contributing employers. Pursuant to the provisions of Chapter 78, P.L. 2011, the active member contribution rate is 10.0%. Employers' contributions are based on an actuarially determined amount, which includes the normal cost and unfunded accrued liability.

Special Funding Situation Component - Under N.J.S.A. 43:16A-15, local participating employers are responsible for their own contributions based on actuarially determined amounts, except where legislation was passed which legally obligated the State if certain circumstances occurred. The legislation which legally obligates the State is as follows: Chapter 8, P.L. 2000, Chapter 318, P.L. 2001, Chapter 86, P.L. 2001, Chapter 511, P.L. 1991, Chapter 109, P.L. 1979, Chapter 247, P.L. 1993 and Chapter 201, P.L. 2001. The amounts contributed on behalf of the local participating employers under this legislation is considered to be a special funding situation as defined by GASB Statement No. 68, and the State is treated as a nonemployer contributing entity. Since the local participating employers do not contribute under this legislation directly to the plan (except for employer specific financed amounts), there is no net pension liability or deferred outflows or inflows to record in the government-wide financial statements or to disclose in the notes to the financial statements of the local participating employer related to this legislation.

The Borough's contractually required contribution rate for the year ended December 31, 2020, was 33.10% of the Borough's covered payroll. This amount was actuarially determined as the amount that, when combined with employee contributions, is expected to finance the costs of benefits earned by employees during the year, including an additional amount to finance any unfunded accrued liability.

#### NOTE 8. PENSION PLANS (CONTINUED)

#### Police and Firemen's Retirement System (PFRS) (Continued)

Based on the most recent PFRS measurement date of June 30, 2020, the Borough's contractually required contribution to the pension plan for the year ended December 31, 2020, is \$140,818 and is payable by April 1, 2021. Due to the basis of accounting described in Note 1, no liability has been recorded in the financial statements for this amount.

The amount of contractually required contribution for the State of New Jersey's proportionate share, associated with the Borough, for the year ended December 31, 2020, was 3.70% of the Borough's covered payroll.

Based on the most recent PFRS measurement date of June 30, 2020, the State's contractually required contribution, onbehalf of the Borough, to the pension plan for the year ended December 31, 2020, is \$19,450 and is payable by April 1, 2021. Based on the PFRS measurement date of June 30, 2019, the State's contractually required contribution, on-behalf of the Borough, to the pension plan for the year ended December 31, 2019, was \$15,470, which was paid on April 1, 2020.

The Borough is billed annually for its normal contributions plus any accrued liability. These contributions, equal to the required contributions are detailed below.

Fiscal Year	_	Normal tributions	ccrued	Cont	Non tributory Life	•	ployer etro	]	Total Jiability Paid by Sorough
2020	\$	38,641	\$ 75,843	\$	5,530	\$	202	\$	120,216
2019		37,414	77,260		4,528		195		119,397
2018		20,556	42,793		2,668		-		66,017

Pension Liabilities, Pension Expense, and Deferred Outflow of Resources and Deferred Inflows of Resources Related to Pensions – For purposes of measuring the net pension liability, deferred outflows of resources and deferred inflows of resources related to pensions, and pension expense, information about the fiduciary net position of the PFRS and additions to/deductions from PFRS fiduciary net position have been determined on the same basis as they are reported by PFRS. For this purpose, benefit payments (including refunds of employee contributions) are recognized when due and payable in accordance with the benefit terms. Investments are reported at fair value.

For the year ended December 31, 2020, the Borough's proportionate share of pension expense is \$28,646. This expense is not recognized by the Borough because of the regulatory basis of accounting as described in Note 1.

#### NOTE 8. PENSION PLANS (CONTINUED)

#### Police and Firemen's Retirement System (PFRS) (Continued)

At December 31, 2020, the Borough proportionate share of the net pension liability is \$1,628,716 and deferred outflows

of resources related to PFRS from the following sources:

	D	eferred	D	eferred
	Out	tflows of	In	flows of
	Re	sources	Re	esources
Differences between expected and actual experience	\$	16,420	\$	5,845
Changes of assumptions		4,099		436,649
Net Difference between projected and actual earnings				
on pension plan investments		95,499		
Changes in proportion		451,012		119,336
Borough contributions subsequent to the measurement				
date		140,818		
Total	\$	707,848	\$	561,830

\$140,818 included in deferred outflows of resources, will be included as a reduction of the net pension liability in the year ending December 31, 2021.

Other amounts reported as deferred outflows of resources and deferred inflows of resources related to pensions will be recognized in pension expense as follows:

	Net Deferred
For the year	Outflows (Inflows)
ended:	of Resources
2021	\$ (21,307)
2022	(50,974)
2023	113,819
2024	(32,874)
2025	(3,464)
Total	\$ 5,200

# NOTE 8. PENSION PLANS (CONTINUED)

# Police and Firemen's Retirement System (PFRS) (Continued)

The amortization of the above other deferred outflows of resources and deferred inflows of resources related to pensions will be over the following number of years:

	Deferred	Deferred
	Outflows of	Inflows of
	Resources	Resources
Differences between expected and actual experience		
Year of Pension Plan Deferral:		
June 30, 2015	-	5.53
June 30, 2016	-	5.58
June 30, 2017	5.59	
June 30, 2018	5.73	
June 30, 2019	-	5.92
June 30, 2020	5.90	
Changes of assumptions		
June 30, 2014	6.17	-
June 30, 2015	5.53	-
June 30, 2016	5.58	-
June 30, 2017	-	5.59
June 30, 2018	-	5.73
June 30, 2019	-	5.92
June 30, 2020	-	5.90
Differences between projected and actual investment		
earnings on pension plan investments		
June 30, 2016	5.00	-
June 30, 2017	5.00	-
June 30, 2018	5.00	-
June 30, 2019	5.00	-
June 30, 2020	5.00	-

#### **Additional Information**

Collective balances at June 30, 2020 and 2019 are as follows:

	6/30/2020	6/30/2019
Collective deferred outflows of resources	\$ 1,601,195,880	\$ 1,198,936,924
Collective deferred inflows of resources	\$ 4,191,274,402	\$ 4,874,748,912
Collective net pension liability	\$ 14,926,648,722	\$ 14,170,193,618
Borough's Proportion	.0126048759%	.0118812732%

#### NOTE 8. PENSION PLANS (CONTINUED)

#### Police and Firemen's Retirement System (PFRS) (Continued)

Actuarial assumptions – The total pension liability for the June 30, 2020 measurement date was determined by an actuarial valuation as of July 1, 2019, which was rolled forward to June 30, 2020. This actuarial valuation used the following actuarial assumptions:

Inflation rate:

Price 2.75% Wage 3.25%

Salary Increases:

Through all future years 3.25 - 15.25%

based on years of service

Investment Rate of Return: 7.00%

#### **Additional Information**

Pre-retirement mortality rates were based on the Pub-2010 Safety Employee mortality table with a 105.6% adjustment for males and a 102.5% adjustment for females, and with future improvement from base year of 2010 on a generational basis. For healthy annuitants, post-retirement mortality rates were based on the Pub-2010 Safety Retiree Below-Median Income Weighted mortality table with a 96.7% adjustment for males and a 96.0% adjustment for females, and with future improvement from the base year of 2010 on a generational basis. For beneficiaries, the Pub-2010 General Retiree Below-Median Income Weighted mortality table was used, unadjusted, and with future improvement from base year of 2010 on a generational basis. Disability rates were based on the Pub-2010 Safety Disabled Retiree mortality table with a 152.0% adjustment for males and 109.3% adjustment for females, and with future improvement from the base year of 2010 on a generational basis. Mortality improvement is based on Scale MP-2020.

The actuarial assumptions used in the July 1, 2019 valuation were based on the results of an actuarial experience study for the period July 1, 2013 to June 30, 2018.

Long-Term Expected Rate of Return - In accordance with State statute, the long-term expected rate of return on plan investments (7.00% at June 30, 2020) is determined by the State Treasurer, after consultation with the Directors of the Division of Investments and Division of Pensions and Benefits, the board of trustees and the actuaries. The long term expected rate of return was determined using a building block method in which best-estimate ranges of expected future real rates of return (expected returns, net of pension plan investment expense and inflation) are developed for each major asset class. These ranges are combined to produce the long-term expected rate of return by weighting the expected future real rates of return by the target asset allocation percentage and by adding expected inflation.

Best estimates of arithmetic real rates of return for each major asset class included in PFRS's target asset allocation as of June 30, 2020 are summarized in the following table:

		Long-Term Expected
Asset Class	Target Allocation	Real Rate of Return
US Equity	27.00%	7.71%
Non-U.S. Developed Market Equity	13.50%	8.57%
Emerging Market Equity	5.50%	10.23%
Private Equity	13.00%	11.42%
Real Assets	3.00%	9.73%
Real Estate	8.00%	9.56%
High Yield	2.00%	5.95%
Private Credit	8.00%	7.59%
Investment Grade Credit	8.00%	2.67%
Cash Equivalents	4.00%	0.50%
U.S. Treasuries	5.00%	1.94%
Risk Mitigation Strategies	3.00%	3.40%
-	100.00%	

#### NOTE 8. PENSION PLANS (CONTINUED)

# Police and Firemen's Retirement System (PFRS) (Continued)

Discount rate. The discount rate used to measure the State's total pension liability was 7.00% as of June 30, 2020. The projection of cash flows used to determine the discount rate assumed that contributions from plan members will be made at the current member contribution rates and that contributions from employers and the nonemployer contributing entity will be based on 78% of the actuarially determined contributions for the State employer and 100% of actuarially determined contributions for local employers. Based on those assumptions, the plan's fiduciary net position was projected to be available to make all projected future benefit payments of current plan members. Therefore, the long-term expected rate of return on plan investments was applied to all projected benefit payments to determine the total pension liability.

Sensitivity of the Borough's proportionate share of the net pension liability to changes in the discount rate. The following presents the Borough's and State's proportionate share of the net pension liability measured as of June 30, 2020, calculated using the discount rate of 7.00%, as well as what the Borough's proportionate share of the net pension liability would be if it were calculated using a discount rate that is 1 percentage point lower (6.00%) or 1 percentage point higher (8.00%) than the current rate:

	1% Decrease Discount			Current scount Rate (7.00%)	ate 1% Increase		
Borough's proportionate share of the net pension liability	\$	2,165,857	\$	1,628,716	\$	1,182,579	
State's proportionate share of the net pension liability associated with the							
Borough		163,742		140,818		121,782	
	\$	2,329,599	\$	1,769,534	\$	1,304,361	

#### **Public Employees' Retirement System (PERS)**

Plan Description - The Public Employees' Retirement System is a cost-sharing multiple-employer defined benefit pension plan which was established on January 1, 1955. The PERS provides retirement, death and disability, and medical benefits to certain qualified members. Vesting Membership in the PERS is mandatory for substantially all full-time employees of the Borough, provided the employee is not required to be a member of another state-administered retirement system or other state pension fund or local jurisdiction's pension fund. The PERS's Board of Trustees is primarily responsible for the administration of the PERS. For additional information about PERS, please refer to Division's annual financial statements, which can be found at <a href="http://www.state.nj.us/treasury/pensions/annual-reports.shtml">http://www.state.nj.us/treasury/pensions/annual-reports.shtml</a>.

Vesting and Benefit Provisions – The vesting and benefit provisions are set by N.J.S.A. 43:15A. PERS provides retirement, death and disability benefits. All benefits vest after ten years of service, except medical benefits, which vest after 25 years of service or under the disability provisions of PERS.

#### NOTE 8. PENSION PLANS (CONTINUED)

### Public Employees' Retirement System (PERS) (Continued)

The following represents the membership tiers for PERS:

Tier	Definition
1	Members who were enrolled prior to July 1, 2007
2	Members who were eligible to enroll on or after July 1, 2007 and prior to November 2, 2008
3	Members who were eligible to enroll on or after November 2, 2008 and prior to May 22, 2010
4	Members who were eligible to enroll on or after May 22, 2010 and prior to June 28, 2011
5	Members who were eligible to enroll on or after June 28, 2011

Service retirement benefits of 1/55<sup>th</sup> of final average salary for each year of service credit is available to tiers 1 and 2 members upon reaching age 60 and to tier 3 members upon reaching age 62. Service retirement benefits of 1/60<sup>th</sup> of final average salary for each year of service credit is available to tier 4 members upon reaching age 62 and tier 5 members upon reaching age 65. Early retirement benefits are available to tiers 1 and 2 members before reaching age 60, tiers 3 and 4 with 25 or more years of service credit before age 62, and tier 5 with 30 or more years of service credit before age 65. Benefits are reduced by a fraction of a percent for each month that a member retires prior to the age at which a member can receive full early retirement benefits in accordance with their respective tier. Tier 1 members can receive an unreduced benefit from age 55 to age 60 if they have at least 25 years of service. Deferred retirement is available to members who have at least 10 years of service credit and have not reached the service retirement age for their respective tier.

Contributions - The contribution requirements of plan members are determined by N.J.S.A 43:15A and requires contributions by active members and contributing employers. Members contribute at a uniform rate. The member contribution rate was 7.50% in State fiscal year 2020. Employers' contribution amounts are based on an actuarially determined rate which included the normal cost and unfunded accrued liability.

The Borough's contractually required contribution rate for the year ended December 31, 2020 was 14.50% of the Borough's covered payroll. This amount was actuarially determined as the amount that, when combined with employee contributions, is expected to finance the costs of benefits earned by employees during the year, including an additional amount to finance any unfunded accrued liability.

Based on the most recent PERS measurement date of June 30, 2020, the Borough's contractually required contribution to the pension plan for the fiscal year ended December 31, 2020 was \$70,107 and is payable by April 1, 2021. Based on the PERS measurement date of June 30, 2019, the Borough's contractually required contribution to the pension plan for the year ended December 31, 2019 was \$59,629, which was paid by April 1, 2020. Employee contributions to the pension plan during the year ended December 31, 2020 were \$32,495.

The Borough is billed annually for its normal contributions plus any accrued liability. These contributions, equal to the required contributions are detailed below.

Fiscal Year			Non Contributory Longtern Life Disability			0	,	ployer etro	Liability Paid by Borough			
2020 2019 2018	\$	5,518 6,908 7,854	\$	51,062 45,856 48,907	\$	3,049 2,513 2,908	\$	378 374 1,143	\$	408 400 -	\$	60,415 56,051 60,812

#### NOTE 8. PENSION PLANS (CONTINUED)

#### Public Employees' Retirement System (PERS) (Continued)

Pension Liabilities, Pension Expense, and Deferred Outflow of Resources and Deferred Inflows of Resources Related to Pensions – For purposes of measuring the net pension liability, deferred outflows of resources and deferred inflows of resources related to pensions, and pension expense, information about the fiduciary net position of the PERS and additions to/deductions from PERS fiduciary net position have been determined on the same basis as they are reported by PERS. For this purpose, benefit payments (including refunds of employee contributions) are recognized when due and payable in accordance with the benefit terms. Investments are reported at fair value.

At December 31, 2020, the Borough's proportionate share of the PERS net pension liability was \$1,045,077. The net pension liability was measured as of June 30, 2020, and the total pension liability used to calculate the net pension liability was determined by an actuarial valuation as of July 1, 2019. The Borough's proportion of the of the net pension liability was based on a projection of the Borough's long-term share of contributions to the pension plan relative to the projected contributions of all participating employers, actuarially determined.

For the year ended December 31, 2020, the Borough's proportionate share of the PERS pension expense, calculated by the plan as of the June 30, 2019 measurement date is \$2,459. This expense is not recognized by the Borough because of the regulatory basis of accounting as described in note 1.

At December 31, 2020, the Borough proportionate share of the PERS net pension liability was \$1,045,077 and deferred outflows of resources related to PERS from the following sources:

	De	ferred	D	eferred
	Out	flows of	In	flows of
	Res	ources	Resources	
Differences between expected and actual experience	\$	19,029	\$	3,696
Changes of assumptions		33,903		437,584
Net Difference between projected and actual earnings				
on pension plan investments		35,722		
Changes in proportion		132,790		105,748
Borough contributions subsequent to the measurement				
date		32,495		
Total	\$	253,939	\$	547,028

\$32,495 included in deferred outflows of resources, will be included as a reduction of the net pension liability in the year ending December 31, 2021. Other amounts reported as deferred outflows of resources and deferred inflows of resources related to pensions will be recognized in pension expense as follows:

	Net Deferred
For the year	Outflows (Inflows)
ended:	of Resources
2021	\$ (51,554)
2022	(127,980)
2023	(111,407)
2024	(28,508)
2025	(6,135)
Total	\$ (325,584)

# NOTE 8. PENSION PLANS (CONTINUED)

# Public Employees' Retirement System (PERS) (Continued)

The amortization of the above other deferred outflows of resources and deferred inflows of resources related to pensions will be over the following number of years:

	Deferred	Deferred
	Outflows of	Inflows of
	Resources	Resources
Differences between expected and actual experience		
Year of Pension Plan Deferral:		
June 30, 2015	5.72	-
June 30, 2016	5.57	-
June 30, 2017	5.48	-
June 30, 2018	-	5.63
June 30, 2019	5.21	-
June 30, 2020	5.16	-
Changes of assumptions		
June 30, 2014	6.44	-
June 30, 2015	5.72	-
June 30, 2016	5.57	_
June 30, 2017	-	5.48
June 30, 2018	-	5.63
June 30, 2019	-	5.21
June 30, 2020	-	5.16
Differences between projected and actual investment		
earnings on pension plan investments		
June 30, 2016	5.00	-
June 30, 2017	5.00	-
June 30, 2018	5.00	-
June 30, 2019	5.00	-
June 30, 2020	5.00	-

#### **Additional Information**

Collective balances at June 30, 2020 and 2019 are as follows:

	6/30/2020			6/30/2019
Collective deferred outflows of resources	\$	2,347,583,337	\$	3,149,522,616
Collective deferred inflows of resources	\$	7,849,949,467	\$	7,645,087,574
Collective net pension liability	\$	16,435,616,426	\$	18,143,832,135
Borough's Proportion		.0064086136%		. 0061302217%

Actuarial assumptions – The total pension liability for the June 30, 2020 measurement date was determined by an actuarial valuation as of July 1, 2019, which was rolled forward to June 30, 2020.

#### NOTE 8. PENSION PLANS (CONTINUED)

#### Public Employees' Retirement System (PERS) (Continued)

This actuarial valuation used the following actuarial assumptions, applied to all periods in the measurement:

Inflation rate:

Price 2.75% Wage 3.25%

Salary Increases:

Through 2026: 2.00 - 6.00% based on years of service Thereafter: 3.00 - 7.00% based on years of service

Investment Rate of Return: 7.00%

Pre-retirement mortality rates were based on the Pub-2010 General Below-Median Income Employee mortality table with an 82.2% adjustment for males and 101.4% adjustment for females, and with future improvement from the base year of 2010 on a generational basis. Post-retirement mortality rates were based on the Pub-2010 General Below-Median Income Healthy Retiree mortality table with a 91.4% adjustment for males and 99.7% adjustment for females, and with future improvement from the base year of 2010 on a generational basis. Disability retirement rates used to value disabled retirees were based on the Pub-2010 Non-Safety Disabled Retiree mortality table with a 127.7% adjustment for males and 117.2% adjustment for females, and with future improvement from the base year of 2010 on a generational basis. Mortality improvement is based on Scale MP-2020.

The actuarial assumptions used in the July 1, 2019 valuation were based on the results of an actuarial experience study for the period July 1, 2014 to June 30, 2018.

Long-Term Expected Rate of Return - In accordance with State statute, the long-term expected rate of return on plan investments (7.00% at June 30, 2020) is determined by the State Treasurer, after consultation with the Directors of the Division of Investments and Division of Pensions and Benefits, the board of trustees and the actuaries. The long term expected rate of return was determined using a building block method in which best-estimate ranges of expected future real rates of return (expected returns, net of pension plan investment expense and inflation) are developed for each major asset class. These ranges are combined to produce the long-term expected rate of return by weighting the expected future real rates of return by the target asset allocation percentage and by adding expected inflation.

Best estimates of arithmetic rates of return for each major asset class included in PERS's target asset allocation as of June 30, 2020 are summarized in the following table:

		Long-Term Expected
Asset Class	Target Allocation	Real Rate of Return
US Equity	27.00%	7.71%
Non-U.S. Developed Market Equity	13.50%	8.57%
Emerging Market Equity	5.50%	10.23%
Private Equity	13.00%	11.42%
Real Assets	3.00%	9.73%
Real Estate	8.00%	9.56%
High Yield	2.00%	5.95%
Private Credit	8.00%	7.59%
Investment Grade Credit	8.00%	2.67%
Cash Equivalents	4.00%	0.50%
U.S. Treasuries	5.00%	1.94%
Risk Mitigation Strategies	3.00%	3.40%

#### NOTE 8. PENSION PLANS (CONTINUED)

#### Public Employees' Retirement System (PERS) (Continued)

Discount rate. The discount rate used to measure the State's total pension liability was 7.00% as of June 30, 2020. The projection of cash flows used to determine the discount rate assumed that contributions from plan members will be made at the current member contribution rates and that contributions from employers and nonemployer contributing entity will be made based on 78% of the actuarially determined contributions for the State employer and 100% of actuarially determined contributions for the local employers. Based on those assumptions, the plan's fiduciary net position was projected to be available to make all projected future benefit payments of current plan members. Therefore, the long-term expected rate of return on plan investments was applied all projected benefit payments to determining the total pension liability.

Sensitivity of the Borough's proportionate share of the net pension liability to changes in the discount rate. The following presents the Borough's proportionate share of the net pension liability measured as of June 30, 2020, calculated using the discount rate of 7.00%, as well as what the Borough's proportionate share of the net pension liability would be if it were calculated using a discount rate that is 1 percentage point lower (6.00%) or 1 percentage point higher (8.00%) that the current rate:

	Current					
	1% Decrease (6.00%)		Discount Rate (7.00%)		1% Increase (8.00%)	
Borough's proportionate share of the			•	, , , , , , , , , , , , , , , , , , , ,		
net pension liability	\$	1,315,578	\$	1,045,077	\$	815,550

*Pension Plan fiduciary net position.* Detailed information about the pension plan's fiduciary net position is available in the separately issued State of New Jersey Division of Pensions and Benefits financial report.

#### **Defined Contribution Retirement Program (DCRP)**

The Defined Contribution Retirement Program is a cost-sharing multiple-employer defined contribution pension plan, which was established on July 1, 2007, under the provisions of Chapter 92, P.L. 2007 and Chapter 103, P.L. 2007 (N.J.S.A.43:15C-1 et. seq), and expanded under the provisions of Chapter 89, P.L. 2008 and Chapter 1, P.L. 2010. The Defined Contribution Retirement Program Board oversees the DCRP, which is administered for the Divisions of Pensions and Benefits by Prudential Financial. The DCRP provides eligible members, and their beneficiaries, with a tax-sheltered, defined contribution retirement benefit, along with life insurance and disability coverage. Vesting and benefit provisions are established by N.J.S.A. 43:15C-1 et. seq.

The contribution requirements of plan members are determined by State statute. In accordance with Chapter 92, P.L. 2007 and Chapter 103, P.L. 2007, plan members are required to contribute 5.5% of their annual covered salary. In addition to the employee contributions, the Borough's contribution amounts for each pay period are transmitted to Prudential Financial not later than the fifth business day after the date on which the employee is paid for that pay period.

There were no Borough employees enrolled in the DCRP for the years ended December 31, 2020, 2019 and 2018.

**Related Party Investments** – The Division of Pensions and Benefits does not invest in securities issued by the Borough.

#### NOTE 9. POSTEMPLOYMENT BENEFITS OTHER THAN PENSIONS (OPEB)

The New Jersey Division of Local Government Services issued Local Finance Notice 2021-10 which allows local units to disclose the most recently available information as it relates to the New Jersey Division of Pension's reporting on GASBS No. 75, *Accounting for Postemployment Benefits other than Pensions*. As of the date of this report, the information for the measurement period ended June 30, 2020, was not available; therefore, the information from the measurement period ended June 30, 2019, is disclosed below.

#### **Plan Description**

The Borough contributes to the State Health Benefit Program (SHBP), a cost-sharing multiple-employer defined benefit other postemployment benefit (OPEB) administered by the State of New Jersey Division of Pensions and Benefits. It covers employees of local government employers that have adopted a resolution to participate in the Plan. The plan meets the definition of an equivalent arrangement as defined in paragraph 4 of (GASB Statement No. 75), therefore, assets are accumulated to pay associated benefits. For additional information about the Plan, please refer to the State of New Jersey {the State), Division of Pensions and Benefits' (the Division) Comprehensive Annual Financial Report (CAFR), which can be found at <a href="https://www.state.nj.us/treasury/pensions/financial-reports.shtml">https://www.state.nj.us/treasury/pensions/financial-reports.shtml</a>.

The Plan provides medical and prescription drug to retirees and their covered dependents of the participating employers. Under the provisions of Chapter 88, P.L 197 4 and Chapter 48, P.L. 1999, local government employers electing to provide postretirement medical coverage to their employees must file a resolution with the Division. Under Chapter 88, local employers elect to provide benefit coverage based on the eligibility rules and regulations promulgated by the State Health Benefits Commission. Chapter 48 allows local employers to establish their own age and service eligibility for employer paid health benefits coverage for retired employees. Under Chapter 48, the employer may assume the cost of postretirement medical coverage for employees and their dependents who: 1) retired on a disability pension; or 2) retired with 25 or more years of service credit in a State or locally administered retirement system and a period of service of up to 25 years with the employer at the time of retirement as established by the employer; or 3) retired and reached the age of 65 with 25 or more years of service credit in a State or locally administered retirement system and a period of service of up to 25 years with the employer at the time of retirement as established by the employer; or 4) retired and reached age 62 with at least 15 years of service with the employer. Further, the law provides that the employer paid obligations for retiree coverage may be determined by means of a collective-negotiations agreement.

In accordance with Chapter 330, P.L. 1997, which is codified in N.J.S.A 52:14-17.32i, the State provides medical and prescription coverage to local police officers and firefighters, who retire with 25 years of service or on a disability from an employer who does not provide postretirement medical coverage. Local employers were required to file a resolution with the Division in order for their employees to qualify for State-paid retiree health benefits coverage under Chapter 330. The State also provides funding for retiree health benefits to survivors of local police officers and firefighters who die in the line of duty under Chapter 271, P.L.1989.

Pursuant to Chapter 78, P.L, 2011, future retirees eligible for postretirement medical coverage who have less than 20 years of creditable service on June 28, 2011 will be required to pay a percentage of the cost of their health care coverage in retirement provided they retire with 25 or more years of pension service credit. The percentage of the premium for which the retiree will be responsible will be determined based on the retiree's annual retirement benefit and level of coverage.

The Municipality has adopted a resolution to participate in the SHBP.

Funding policy - Participating employers are contractually required to contribute based on the amount of premiums attributable to their retirees. Postretirement medical benefits under the plan have been funded on a pay-as-you-go basis since 1994. Prior to 1994, medical benefits were funded on an actuarial basis.

#### NOTE 9. POSTEMPLOYMENT BENEFITS OTHER THAN PENSIONS (OPEB) (CONTINUED)

Contributions to pay for the health premiums of participating retirees in the SHBP are billed to the Municipality monthly. Premiums are funded entirely by the Municipality and are based on the type of coverage selected by the employee. The Municipality's contributions to the SHBP for post-retirement benefits for the years ended December 31, 2019 and 2018 were \$114,216 and \$191,203 respectively, which equaled the required benefit contribution for each year. There were ten retired participants eligible at December 31, 2019 and 2018.

#### **Allocation Methodology**

GASB Statement No. 75 requires participating employers in the Plan to recognize their proportionate share of the collective net OPEB liability, collective deferred outflows of resources, collective deferred inflows of resources, and collective OPEB expense. The special funding situation's and nonspecial funding situation's net OPEB liability, deferred outflows of resources, deferred inflows of resources, and OPEB expense are based on separately calculated total OPEB liabilities. For the special funding situation and the nonspecial funding situation, the total OPEB liabilities for the year ended June 30, 2019 and June 30, 2018 were \$3,391,665 and \$4,084,444, respectively. The nonspecial funding situation's net OPEB liability, deferred outflows of resources, deferred inflows of resources, and OPEB expense are further allocated to employers based on the ratio of the plan members of an individual employer to the total members of the Plan's nonspecial funding situation during the measurement period July 1, 2018 through June 30, 2019.

#### Components of net OPEB liability

The components of the collective net OPEB liability of the participating employers in the SHBP as of December 31, 2019 and 2018 were as follows:

	2019			2018		
Total OPEB liability	\$	3,460,062	\$	4,166,433		
Plan fiduciary net position		68,397		81,989		
Net OPEB liability	\$	3,391,665	\$	4,084,444		
Plan fiduciary net position as a percentage of the						
total OPEB liability		1.98%		1.97%		

Actuarial assumptions and other imputes - The total OPEB liability as of the June 30, 2019 was determined by an actuarial valuation as of June 30, 2018, which was rolled forward to June 30, 2019. The actuarial assumptions vary for each plan member depending on the pension plan the member enrolled in.

This actuarial valuation used the following actuarial assumptions, applied to all periods in the measurement:

	Inflation	2.50%				
Mortality:	Salary increases* Rate through 2026 Rate thereafter	2.00% to 6.00% 3.00% to 7.00%				
PERS	Pub-2010 General classification headcount weight generational mortality improvement projections tusing Scale MP-2019.					
PFRS	Pub-2010 Safety classification headcount weighted mortality with fully generational mortality improvement projections from the central year using Scale MP-2019.					

#### NOTE 9. POSTEMPLOYMENT BENEFITS OTHER THAN PENSIONS (OPEB) (CONTINUED)

Health Care Trend Assumptions - For pre-Medicare medical benefits, the trend rate is initially 5.7% and decreases to a 4.5% long-term trend rate after eight years. For post-65 medical benefits, the actually fully insured Medicare Advantage trend rates for fiscal year 2020 are reflected. The assumed post-65 medical trend is 4.5% for all future years. For prescription drug benefits, the initial trend rate is 7.5% and decreases to a 4.5% long-term trend rate after eight years.

Discount Rate - The discount rate for June 30, 2019 was 3.50%. This represent the municipal bond return rate as chosen by the State. The source is the Bond Buyer Go 20-Bond Municipal Bond Index, which includes tax-exempt general obligation municipal bonds with an average rating of AA/Aa or higher. As the long-term rate of return is less than the municipal bond rate, it is not considered in the calculation of the discount rate, rather the discount rate is set at the municipal bond rate.

Retirees' Share of Benefit Related Costs - Pursuant to Chapter 78, P.L. 2011, future retirees eligible for postretirement medical coverage who have less than 20 years of creditable service on June 28, 2011 will be required to pay a percentage of the cost of their health care coverage in retirement provided they retire with 25 or more years of pension service credit. The percentage of the premium for which the retirees will be responsible will be determined based on the retiree's annual retirement benefit and level of coverage.

Sensitivity of the Net OPEB liability to changes in the discount rate - The following presents the net OPEB liability to the Municipality as of December 31, 2019, calculated using a discount rate as disclosed above as well as what the net OPEB liability to the Municipality would be if it was calculated using a discount rate that is 1-percentage point lower or 1-percentage point higher than the current discount rate:

	Current							
December 31, 2019	1% Decrease (2.50%)		Discount Rate (3.50%)		1% Increase (4.50%)			
Proportionate Share Attributable	¢	2 021 628	¢	2 201 665	¢	29,610		
to the Municipality	Ф	3,921,628	Ф	3,391,665	Ф	29,610		

Sensitivity of the net OPEB liability to changes in the healthcare cost trend rates - The following presents the net OPEB liability as of June 30, 2019, calculated using the healthcare trend rate as disclosed above as well as what the net OPEB liability would be if it were calculated using healthcare cost trend rates that are 1-percentage point lower or 1-percentage point higher than the current healthcare cost trend rates:

			Hea	lthcare cost			
<b>December 31, 2019</b>	1% Decrease		t	trend rate		1% Increase	
Proportionate Share Attributable							
to the Municipality	\$	2,862,147	\$	3,391,665	\$	4,067,154	

# NOTE 9. POSTEMPLOYMENT BENEFITS OTHER THAN PENSIONS (OPEB) (CONTINUED)

At December 31, 2019 and 2018, the Municipality reported deferred outflows of resources and referred inflows of resources related to OPEB from the following sources:

	2019				2018			
	De	ferred	D	eferred	De	eferred	]	Deferred
	Ou	tflows	I	nflows	Οι	utflows		Inflows
Net differences between projected								
and actual investment earnings								
on OPEB plan investments	\$	2,794	\$	-	\$	2,158	\$	-
Changes in proportion								
Differences between expected and								
actual experience				991,855				829,288
Changes of assumptions				1,201,931				1,036,073
Changes in proportion				550,310				408,412
Total	\$	2,794	\$	2,744,096	\$	2,158	\$	2,273,773

Amounts reported as deferred outflows of resources and deferred inflows of resources related to the OPEB will be recognized in OPEB expense as follows:

For the year		
ended:		
2020	\$	(446,470)
2021		(446,470)
2022		(446,745)
2023		(447,186)
2024		(447,592)
Thereafter		(506,839)
Total	\$	(2,741,302)

#### NOTE 9. POSTEMPLOYMENT BENEFITS OTHER THAN PENSIONS (OPEB) (CONTINUED)

The components of allocable plan OPEB expense, which exclude OPEB expense related to specific liabilities of individual employers, and total OPEB expense for the year ended December 31, 2019 and 2018 are as follows:

		2019	2018	
Service cost	\$	166,897	\$	233,657
Interest on total OPEB liability		159,262		199,204
Expected investment return		(2,826)		(2,448)
Administrative expense		2,373		2,138
Change of benefit terms		(477)		
Current period recognition (amortization) of deferred				
inflows/outflows of resources		(155,087)		(116,147)
Changes of assumptions		(202,652)		(158,036)
Differences between projected and actual				
investment earnings on OPEB plan investments		898		597
Total Allocable Plan OPEB expense	(31,612)			158,965
Net amortization of deferred amounts from				
changes in proportion		(93,762)		(64,488)
Total OPEB expense	\$	(125,374)	\$	94,477

This expense is not recognized by the Borough because of the regulatory basis of accounting as described in note 1.

#### NOTE 10. COMPENSATED ABSENCES

Police officers hired prior to January 8, 2009 are entitled to thirty paid sick leave days each year and are permitted to accumulate up to ten sick days per year with a maximum of seventy days. Officers hired after January 8, 2009 are entitled to fifteen days of sick leave each year and are permitted to accumulate up to fifteen sick days per year with a maximum of eighty-five days. Vacation days not used during the year may not be accumulated and carried forward. At the time of an officer's retirement, in accordance with the New Jersey Police and Firemen's Pension System, the officer will be paid fifty percent of all accumulated sick pay based on an eight-hour day at their current hourly rate.

All other Borough employees are not entitled to be compensated for accumulated unused sick leave days.

The Borough does not record accrued expenses related to compensated absences. However, it is estimated that, at December 31, 2020, accrued benefits for compensated absences are valued at \$37,649.

The Borough has established a Compensated Absences Trust Fund to set aside funds for the future payments of compensated absences. At December 31, 2020 the balance of the fund is \$30,000.00.

#### NOTE 11. DEFERRED COMPENSATION SALARY ACCOUNT

The Borough offers its employees a deferred compensation plan created in accordance with Internal Revenue Code Section 457 and which have been approved by the Director of the Division of Local Government Services. The plan, available to all full-time employees at their option, permits them to defer a portion of their salary to future years. The deferred compensation is not available to the participants until termination, retirement, death, or an unforeseeable emergency occurs.

#### NOTE 11. DEFERRED COMPENSATION SALARY ACCOUNT

Amounts deferred under Section 457 plans must be held in trust for the exclusive benefit of participating employees and not be accessible by the Borough or its creditors. Since the Borough does not have a fiduciary relationship with the Plan, the balances and activities of the Plan are not reported in the Borough's financial statements.

#### NOTE 12. RISK MANAGEMENT

The Borough is exposed to various risks of loss related to torts; theft of, damage to, and destruction of assets; errors and omissions; employee health and accident claims; and natural disasters.

Commercial Insurance Coverage - The Borough maintains commercial insurance coverage for property and general liability, health benefits, boiler and machinery, surety bonds, crime, public officials' liability, and excess liability coverage for workers compensation and disability benefits.

#### NOTE 13. NEW JERSEY UNEMPLOYMENT COMPENSATION INSURANCE

The Borough has elected to fund its New Jersey Unemployment Compensation Insurance under the "Benefit Reimbursement Method". Under this plan, the Borough is required to reimburse the New Jersey Unemployment Trust Fund for benefits paid to its former employees and charged to its account with the State. The Borough is billed quarterly for amounts due to the State.

The following is a summary of Borough contributions, employee contributions, reimbursements to the State for benefits paid and the ending balance of the Borough's trust fund for the current and previous two years:

Ending
Balance
\$ 20,288
18,257
16,201

#### NOTE 14. CAPITAL DEBT

#### **Summary of Municipal Debt**

	<b>Year 2020</b>		Year 2019		<b>Year 2018</b>	
Issued: General Bonds and Notes	\$	1,730,000	\$	1,860,000	\$	1,995,000
Loans Total Issued		1,730,000		1,860,000		1,995,000
Authorized But Not Issued: General Bonds and Notes		795,549		516,448		146,423
Net Debt	\$	2,525,549	\$	2,376,448	\$	2,141,423

### NOTE 14. CAPITAL DEBT (CONTINUED)

#### **Summary of Statutory Debt Condition - Annual Debt Statement**

The summarized statement of debt condition which follows is prepared in accordance with required method of setting up the Annual Debt Statement and indicates a statutory net debt of .882%.

	<u>G</u>	cross Debt	Dedu	ctions	 Net Debt
Local School District Debt General Debt	\$	- 2,525,549	\$	- -	\$ 2,525,549
Total	\$	2,525,549	\$		\$ 2,525,549

Net Debt, \$2,525,549, divided by Equalized Valuation Basis per N.J.S.A. 40A:2-2, as amended, \$282,306,461 equals .882%.

# **Equalized Valuation Basis:**

2018 2019 2020	\$ 278,814,994 287,711,463 292,392,926
Average	\$ 286,306,461

# Borrowing Power Under N.J.S.A. 40A:2-6

3% of Equalized Valuation Basis (Municipal)	\$ 8,589,194
Net Debt	 2,525,549
Remaining Borrowing Power	\$ 6,063,645

The foregoing debt information is in agreement with the Annual Debt Statement filed by the Chief Financial Officer.

#### Serial Bonds Payable

Serial Bonds are authorized in accordance with State law. All bonds are retired in serial installments within the statutory period of usefulness. Serial Bonds payable at December 31, 2020 consisted of the following issues:

<u>Purpose</u>	<b>Date of Maturity</b>	Interest Rate	<u>Amount</u>
General Obligation Bonds of 2018	08/01/2030	4.00-5.00%	\$ 1,730,000
Total			\$ 1,730,000

### NOTE 14. CAPITAL DEBT (CONTINUED)

Schedule of Annual Debt Service for Principal and Interest for Bonded Debt Issued and Outstanding

#### **General Capital Serial Bonds Payable**

Calendar	•	<u>Gen</u>	eral			
<u>Year</u>	]	<u>Principal</u>		<u>Interest</u>		<b>Total</b>
2021	\$	140,000	\$	84,550	\$	224,550
2022		145,000		77,550		222,550
2023		155,000		70,300		225,300
2024		160,000		62,550		222,550
2025		170,000		54,550		224,550
2026-2030		960,000		139,200	_	1,099,200
Total	\$	1,730,000	\$	488,700	\$	2,218,700

#### **Bond Anticipation Notes Payable**

The Borough issues bond anticipation notes to temporarily fund various capital projects prior to the issuance of serial bonds. The term of the Notes cannot exceed one year from the date of issuance however the Notes may be renewed from time to time for a period not to exceed one year. Generally, such Notes must be paid no later than the first day of the fifth month following the close of the tenth fiscal year following the date of the original Notes. The State of New Jersey also prescribes that on or before the third anniversary date of the original Note a payment of an amount at least equal to the first legally payable installment of the bonds in anticipation of which such Notes were issued be paid or retired. A second and third legal installment must be paid if the Notes are to be renewed beyond the fourth and fifth anniversary date of the original issuance.

As of December 31, 2020, the Borough had no outstanding bond anticipation notes.

#### NOTE 15. OPERATING LEASES

At December 31, 2020 the Borough had operating lease agreements in effect for the rental of the fire engine room, police station and storage space and a copier. All lease agreements are for an indefinite period of time. Rental payments under the operating leases for the year ended December 31, 2020 were \$12,000.

Future minimum rental payments under operating lease agreements are as follows:

Year	 Total			
2021 2022	\$ 12,000 12,000			
Total	\$ 24,000			

#### NOTE 16. SCHOOL TAXES

Local District School Tax has been raised and liabilities deferred by statute, resulting in the school taxes payable set forth in the Current Fund Liabilities as follows:

	Local District School Tax Balance December 31,					
	<u>2020</u>		2019			
Balance of Tax	\$ 2,804,838	\$	2,750,445			
Deferred	 848,766		848,766			
School Tax Payable	\$ 1,956,072	\$	1,901,679			

#### **NOTE 17. CONTINGENCIES**


The Borough participates in a number of state and federally assisted grant programs. The programs are subject to compliance audits under the single audit approach. Such audits could lead to requests for reimbursement by the grantor agency for expenditures disallowed under terms of the grants. Management believes that the amount from future audits, if any, would not be material.

#### NOTE 18. SUBSEQUENT EVENTS

Subsequent to December 31, 2020, the Borough of Riverton authorized additional Bonds and Notes as follows:

<u>Purpose</u>	<u>Date</u>	<u>Amount</u>			
Wastewater Sewer Tanks Rehabilitation - Supplemental	5/10/2021	<u>\$</u>	76,000		

SUPPLEMENTAL EXHIBITS	



#### **Current Fund**

# Statement of Cash - Collector/Treasurer For the Year Ended December 31, 2020

	CURRE	NT FUND		FEDERAL AND STATE <u>GRANT FUND</u>				
Balance December 31, 2019		\$ 3,172,963.23		\$	8,389.29			
Receipts:								
Taxes Receivable	\$ 8,714,055.65		\$ -					
Sewer Rent Receivable	502,344.65							
Revenue Accounts Receivable	426,237.25							
Due from State of New Jersey - Senior Citizens								
and Veterans Deductions	21,500.00							
Prepaid 2021 Taxes	58,629.66							
Tax Overpayments	31,428.08							
Sewer Overpayments	1,461.20							
Prepaid Sewer Rents	1,731.20							
Federal and State Grants Receivable			9,417.95					
Due to State of NJ - Construction Code Fees	3,167.00							
Miscellaneous Revenue Not Anticipated	24,633.82							
Due from Animal Control Fund	2,478.25							
Due from General Capital Fund	11,688.23		23,600.00					
Contra	54,099.89							
Total Receipts		9,853,454.88	·		33,017.95			
Total Funds Available		13,026,418.11			41,407.24			
Disbursements:								
2020 Appropriations	2,890,920.80							
2019 Appropriation Reserves	236,665.55							
Due to State of NJ - Construction Code Fees	1,736.28							
County Taxes Payable	1,135,812.28							
Local District School Tax	5,567,281.48							
Tax Overpayments	26,782.93							
Due to Trust Fund	30,000.00							
Due to General Capital Fund	31,305.91							
Contra	54,099.89							
Reserve for Federal and State Grant Funds -								
Appropriated			16,587.94					
Total Disbursements		9,974,605.12			16,587.94			
Balance December 31, 2020		\$ 3,051,812.99		\$	24,819.30			

#### **Current Fund**

#### Schedule of Taxes Receivable and Analysis of Property Tax Levy For the Year Ended December 31, 2020

<u>Year</u>	Balance December 31, <u>2019</u>	Added <u>Taxes</u>	<u>2020 Levy</u>	<u>Collection</u> 2019	ons by Cash 2020	State Share of Senior Citizen and Veterans Deductions <u>Allowed</u>	Over Payments <u>Applied</u>	Transferred to <u>Tax Title Liens</u>	<u>Canceled</u>	Balance December 31, 2020
2015 2018 2019	\$ 930.99 11,249.94 147,902.43	\$ -	\$ -	\$ -	\$ 564.65 11,249.94 100,399.55	\$ -	\$ -	\$ - 48,502.88	\$ -	\$ 366.34 -
2020	160,083.36	1,000.00	8,866,296.48	67,976.88	112,214.14 8,601,841.51	22,500.00	11,829.08	48,502.88 24,392.26	15,457.90	366.34 122,298.85
Total	\$ 160,083.36	\$ 1,000.00	\$ 8,866,296.48	\$ 67,976.88	\$ 8,714,055.65	\$ 22,500.00	\$ 11,829.08	\$ 72,895.14	\$ 15,457.90	\$ 122,665.19
			T - 26 11	ANALYSIS OF PI	ROPERTY TAX LEVY					
			Tax Yield: General Purpose Tax Added Taxes Senior Citizens and \		Allowed	\$ 8,795,831.58 47,964.90				
			Per Original Levy			22,500.00				
			Total			\$ 8,866,296.48				
		County Taxes:	hool Tax (Abstract)			\$ 5,621,675.00				
		Regular Tax ( <i>I</i> Library Tax (A	,		\$ 988,759.33 87,874.46					
		Open Space F	Preservation Tax (Abstrac County for Added Taxes	et)	57,522.94					
		(54:4-63.1 e	t. Seq.)		6,181.75	1,140,338.48				
		Local Tax for Mu Additional Tax L	unicipal Purposes evies		2,062,044.90 42,238.10	2,104,283.00				

Total

\$ 8,866,296.48

# **Current Fund**

# Schedule of Tax Title Liens For the Year Ended December 31, 2020

Balance December 31, 2019		\$ -
Increased by: Transfers from Taxes Receivable Interest and Costs from September 24, 2020 Tax Sale	\$ 72,895.14 16,930.83	 89,825.97
Balance December 31, 2020		\$ 89,825.97

#### **Current Fund**

# Schedule of Revenue Accounts Receivable For the Year Ended December 31, 2020

	Balance cember 31, 2019		Accrued in 2020	Collected	Balance cember 31, 2020	<u>Remarks</u>
Borough Clerk: Registrar of Vital Statistics - Licenses Fees and Permits Cell Tower Fees Park Fees	\$ -	\$	978.00 750.00 33,049.29 3,125.00	\$ 978.00 750.00 33,049.29 3,125.00	\$ -	
Municipal Court - Fines and Costs Interest and Costs on Taxes Fire Official - Uniform Fire Safety -	3,356.89		41,900.93 25,426.06	42,158.02 25,426.06	3,099.80	Rec'd Jan 2021
Fees and Permits Construction Code Fees Interest on Investments and			5,938.00 24,231.00	5,938.00 24,231.00		
Bank Deposits			15,410.60	15,410.60		
Energy Receipts Tax			230,577.00	230,577.00		
Payments in Lieu of Taxes			15,171.78	15,171.78		
Cable TV Franchise Fees			9,422.50	9,422.50		
Reserve for Debt Service	 	_	20,000.00	 20,000.00	 	
Total	\$ 3,356.89	\$	425,980.16	\$ 426,237.25	\$ 3,099.80	

# **Current Fund**

# Schedule of Sewer Rent Recievable For the Year Ended December 31, 2020

Balance December 31, 2019		\$ 26,546.06
Increased by:		
Sewer Rents Billed in 2020		 503,665.75
Total		530,211.81
Decreased by:		
Collections	\$ 502,344.65	
Overpayments Applied	1,108.10	
Prepayments Applied	 2,801.78	 506,254.53
Balance December 31, 2020		\$ 23,957.28

#### **Current Fund**

# Schedule of Due (To)/From State of New Jersey-Senior Citizen and Veterans' Deductions For the Year Ended December 31, 2020

Balance December 31, 2019		\$ (750.00)
Increased by:		
Accrued in 2020:		
Senior Citizens Deductions Per Billings	\$ 3,000.00	
Veterans Deductions Per Billings	19,500.00	
	22,500.00	
Add - Current Year Senior Citizen and Veteran Allowed by Collector		
Less - Prior Year Disallowed	1,000.00	21,500.00
		 20,750.00
Decreased by:		
Cash Received		 21,500.00
Balance December 31, 2020 (Due to)		\$ (750.00)

# BOROUGH OF RIVERTON CURRENT FUND

# Statement of 2019 Appropriation Reserves and Reserve for Encumbrances For The Year Ended December 31, 2020

	Balance Dece	ember 31, 2019	Balance After	Paid or	Balance
	Encumbered	Reserved	<u>Transfers</u>	Charged	Lapsed
Salaries and Wages:					
Borough Clerk	\$ -	\$ 2,465.00	\$ 2,465.00	\$ 2,464.92	\$ 0.08
Financial Administration		2,133.54	2,133.54	2,133.06	0.48
Collection of Taxes		2,938.63	2,938.63	1,045.18	1,893.45
Assessment of Taxes		441.82	441.82	441.69	0.13
Planning Board		46.17	452.17	451.87	0.30
Police		47,893.50	47,893.50	19,575.75	28,317.75
Fire Official		213.47	213.47	213.30	0.17
Road Repair and Maintenance		13,825.81	13,825.81	8,965.69	4,860.12
Registrar of Vital Statistics		189.28	189.28	189.27	0.01
Sewerage Construction Code Office		1,474.81 810.80	1,474.81 1,075.80	784.35 1,072.76	690.46 3.04
Construction Code Office		010.00	1,075.00	1,072.70	3.04
Other Expenses:	2017:	504.04	245.05	077.05	
Mayor and Council	281.71	534.24	815.95	277.67	538.28
Borough Clerk	1,401.70	5,175.39	6,577.09	4,780.37	1,796.72
Financial Administration		834.12	834.12	37.50	796.62
Computerizing Data Processing		252.50	252.50		252.50
Collection of Taxes		723.74	723.74		723.74
Assessment of Taxes		227.20	227.20	31.96	195.24
Legal Services and Costs		1,535.00	1,535.00		1,535.00
Engineer		310.00	310.00	-	310.00
Economic Development		50.55	140.55	137.98	2.57
Planning Board	1,011.00	1,826.00	2,837.00	-	2,837.00
Affordable Housing Litigation		8,252.34	8,252.34		8,252.34
Liability Insurance		249.00	249.00		249.00
Employees Group Insurance		1,015.97	1,044.97		1,044.97
Police	2,765.04	6,300.56	9,065.60	3,474.31	5,591.29
Office of Emergency Management		499.43	499.43		499.43
Fire	2,228.19	1,667.94	3,896.13	2,252.11	1,644.02
Fire Official		259.69	259.69		259.69
Road Repair and Maintenance	2,090.32	12,840.86	14,931.18	7,736.47	7,194.71
Shade Tree Commission	5,144.68	1,589.87	6,734.55	6,039.68	694.87
Solid Waste Collection	9,571.60	144.40	9,716.00	9,661.20	54.80
Public Buildings and Grounds	589.00	2,060.10	2,649.10	688.29	1,960.81
Vehicle Maintenance	566.70	924.37	1,491.07	211.85	1,279.22
Registrar of Vital Statistics		150.00	150.00	-	150.00
Animal Control	370.00	1,302.00	882.00	175.00	707.00
Recreation	2,146.41	2,760.25	4,906.66	2,516.55	2,390.11
Celebration of Public Events	0.470.00	600.00	600.00	373.79	226.21
Electricity	6,479.36	4,632.11	12,521.47	12,519.66	1.81
Street Lighting	3,755.21	3,693.39	7,908.60	7,907.19	1.41
Telephone		679.78	679.78	189.99	489.79
Water		679.65	679.65	379.60	300.05
Fire Hydrant Service	04 407 0 :	5,570.73	3,700.73	3,542.00	158.73
Sewerage Processing	31,467.04	5,424.71	36,891.75	35,734.15	1,157.60
Gasoline	0.040.55	8,009.67	8,009.67	3,114.69	4,894.98
Landfill and Solid Waste Disposal Costs	9,646.53	1,012.84	10,338.37	8,978.53	1,359.84
Municipal Court	0	84,361.67	90,182.67	89,181.84	1,000.83
Construction Code Office	3,450.00	530.00	3,980.00	3,450.00	530.00
Social Security System		7,233.76	1,733.76	1,702.61	31.15
Matching Funds for Grants		1,250.00	1,250.00		 1,250.00
Total	\$ 82,964.49	\$ 247,596.66	\$ 330,561.15	\$ 242,432.83	\$ 88,128.32
			Cash Disbursed	\$ 236,665.55	
			Due to Conital	F 767 00	

Due to Capital

5,767.28

\$ 242,432.83

#### **Current Fund**

# Schedule of Tax Overpayments For the Year Ended December 31, 2020

Balance December 31, 2019		\$ 26,973.59
Increased by:		
Collected		 31,428.08
Subtotal		58,401.67
Decreased by:		
Cash Disbursed \$	26,782.93	
Overpayment Applied to 2020 Taxes	11,829.08	 38,612.01
Balance December 31, 2020		\$ 19,789.66

# **EXHIBIT A-12**

# Schedule of Prepaid Taxes For the Year Ended December 31, 2020

Balance December 31, 2019	\$ 67,976.88
Increased by:	
Collected	58,629.66
Subtotal	126,606.54
Decreased by:	
Applied to 2020 Taxes	67 076 00
Applied to 2020 Taxes	 67,976.88
Balance December 31, 2020	\$ 58,629.66

1,726.00

# **BOROUGH OF RIVERTON**

# **Current Fund**

# Schedule of Sewer Rent Overpayments For the Year Ended December 31, 2020

Balance December 31, 2019		\$ 1,553.10
Increased by: Prior Year Overpayments Created Collected	\$ 1,041.20 420.00	1,461.20 3,014.30
Decreased by: Applied to 2020 Sewer Rents		1,108.10
Balance December 31, 2020		\$ 1,906.20
Schedule of Due to State of NJ - UCC For the Year Ended December 31,		Exhibit A-14
Balance December 31, 2019		\$ 295.28
Balance December 31, 2019 Increased by: State Portion of UCC Fees		\$ 295.28 3,167.00 3,462.28

Balance December 31, 2020

# **Current Fund**

# Schedule of County Taxes Payable For the Year Ended December 31, 2020

Balance December 31, 2019		\$ 1,655.55
Increased by:		
2020 Levy:		
General County	\$ 988,759.33	
County Library	87,874.46	
County Open Space	57,522.94	
Added and Omitted Taxes	6,181.75	
		1,140,338.48
Subtotal		
		1,141,994.03
Decreased by:		
Payments		1,135,812.28
,		 
Balance December 31, 2020		\$ 6,181.75

# **Current Fund**

# Schedule of Local District School Tax Payable For the Year Ended December 31, 2020

Balance December 31, 2019:	<b>A</b> 4 004 070 05	
School Tax Payable	\$ 1,901,678.95	
School Tax Deferred	848,766.00	\$ 2,750,444.95
Increased by:		
Levy - School Year July 1, 2020 to June 30, 2021		5,621,675.00
207y 3011001 1001 001y 1, 2020 to 00110 00, 2021		0,021,070.00
Total		8,372,119.95
		0,01 =,110.00
Decreased by:		
Payments		5,567,281.48
Balance December 31, 2020:		
School Tax Payable	1,956,072.47	
School Tax Deferred	848,766.00	\$ 2,804,838.47
2020 Liability for Local District School Tax:		
Tax Paid		\$ 5,567,281.48
Tax Payable December 31, 2020		1,956,072.47
Total		7,523,353.95
Less:		
Tax Payable December 31, 2019		1,901,678.95
Amount Charged to 2020 Operations		\$ 5,621,675.00

#### Federal and State Grant Fund

#### Schedule of Federal and State Grants Receivable For the Year Ended December 31, 2020

	Balance December 31, 2019	 Accrued	 Received	Una	ransferred From ppropriated leserves	Transferred To Unappropriated	Ca	anceled	Balance cember 31, 2020
State Grants:									
Clean Communities Grant	\$ -	\$ 6,137.51	\$ 6,137.51	\$	-	\$ -			\$ -
Alcohol Education Rehab		666.83	666.83						
Recycling Tonnage Grant		3,659.31			3,659.31				
Body Armor Grant		1,003.61	1,003.61						
Drunk Driving Enforcement Grant		3,095.58			3,095.58				
Burlington County Park Grant	55,000.00		42,158.41						12,841.59
Green Communities	3,000.00		1,610.00						1,390.00
Total State Grants	58,000.00	14,562.84	51,576.36		6,754.89				 14,231.59
Federal Grants:									
NJ Transportation Trust Fund	9,248.00								9,248.00
Bullet Proof Vest		401.38			401.38				
Total Federal Grants	9,248.00	 401.38			401.38				 9,248.00
Total Federal and State Grants	\$ 67,248.00	 14,964.22	\$ 51,576.36	\$	7,156.27	\$ -	\$	-	\$ 23,479.59
Cash Received			\$ 9,417.95						
Due from General capital Fund			 42,158.41						
Total			\$ 51,576.36						

# Federal and State Grant Fund


# Schedule of Reserve for Federal and State Grants - Unappropriated For the Year Ended December 31, 2020

	Balance December 31, <u>2019</u>	December 31, State Grant		Balance December 31, <u>2020</u>	
Federal Grants:					
Bullet Proof Vest	\$ 401.38		\$ 401.38	\$ -	
Total Federal Grants	401.38		401.38		
State Grants:					
Drunk Driving Enforcement Grant	3,095.58		3,095.58	-	
Recycling Tonnage Grant	3,659.31		3,659.31	-	
Total State Grants	6,754.89		6,754.89		
Total Federal and State Grants	\$ 7,156.27	\$ -	\$ 7,156.27	\$ -	

#### Federal and State Grant Fund

# Schedule of Reserve for Federal and State Grants - Appropriated For the Year ended December 31, 2020

	Balance December 31, 2019	Transferred from 2020 Budget Appropriation	Transferred from 2020 Budget 40A:4-87	Prior Year Encumbrance	Expended	Canceled	Balance December 31, 2020
State Grants:							
Clean Communities Grant	\$ 5,307.43	\$ -	\$ 6,137.51	\$ -	\$ 3,154.80	\$ -	\$ 8,290.14
Recycling Tonnage Grant	2,433.65	3,659.31		1,480.76	3,609.16		3,964.56
Drunk Driving Enforcement Fund	3,543.59	3,095.58			717.00		5,922.17
Community Steward Incentive	325.00						325.00
Alcohol Education Rehabilitation	4,005.39		666.83		255.00		4,417.22
Green Communities	3,885.00						3,885.00
Body Armor Grant	6,847.67		1,003.61		2,369.56		5,481.72
Stormwater Grant	3,875.97						3,875.97
N.J. State Forestry Grant	129.12						129.12
Emergency Management Grant	823.59						823.59
Domestic Violence	137.04						137.04
Burlington County Park Improvement	17,844.46				9,033.00		8,811.46
Total State Grants	49,157.91	6,754.89	7,807.95	1,480.76	19,138.52		46,062.99
Federal Grants:							
NJ Transportation Trust Fund	10,198.00						10,198.00
Motor Veh. Aggressive Driver Crack Down	8,076.94						8,076.94
Bullet Proof Vest Program	476.42	401.38			472.42		405.38
Total Federal Grants	18,751.36	401.38			472.42		18,680.32
Total Federal and State Grants	\$ 67,909.27	\$ 7,156.27	\$ 7,807.95	\$ 1,480.76	\$ 19,610.94	\$ -	\$ 64,743.31
Cash Disbursed					\$ 16,587.94		
Due to General Capital Fund					3,023.00		
Encumbrances Payable					-		
Total					\$ 19,610.94		



#### Trust Fund

#### Schedule of Cash - Treasurer For the Year Ended December 31, 2020

	Animal Control	Total Other Trust Funds	Registrar of Vital Statistics	Flexible Spending	Unemployment Compensation	Trust Other	Trust Premium	Police Forfeited Property (MLETA)	POAA	Public Defender	Development Fees	Payment In Lieu of Construction	Payroll
Balance December 31, 2019	\$ 2,894.45	\$ 298,115.48	\$ 139.24	\$ 1,246.96	\$ 25,104.51	\$ 98,301.89	\$ 74,907.32	\$ 9,138.88	\$ 368.68	\$ 2,613.14	\$ 8,508.06	\$ 60,076.89	\$ 17,709.91
Receipts:													
Dog License Fees:													
Municipal Licenses	195.00												
State Registration Fees	52.80												
Late Fees	1.00												
Marriage Licenses Issued		250.00	250.00										
Employee Contributions		999.96		999.96									
Premiums		7,600.00					7,600.00						
Redemption		79,241.85				79,241.85							
Escrow		14,138.50				14,138.50							
Shade Tree		4,000.00				4,000.00							
Police Outside Service		3,876.00				3,876.00							
Dog Park		47,110.00				47,110.00							
Forfeited Property		1,084.67						1,084.67					
Parking Offenses Adjudication Act		2.00							2.00				
Public Defender Fees		1,640.00								1,640.00			
Payroll Deductions Payable		378,154.95			1,804.43								376,350.52
Net Payroll		714,166.26											714,166.26
Compensated Absences		30,000.00				30,000.00							
Due to Current		5,518.36				1,518.36				4,000.00			
Interest Earned	11.22	1,349.26	0.59	5.06	361.99	501.95	176.82	29.39	1.34	9.34	32.59	230.19	
Total Receipts	260.02	1,289,131.81	250.59	1,005.02	2,166.42	180,386.66	7,776.82	1,114.06	3.34	5,649.34	32.59	230.19	1,090,516.78
Disbursements:													
Expenditures Under RS4:19-15.11	-												
State Registration Fees	65.40												
Employee Claims		1,382.12		1,160.92	221.20								
Redemption		79,241.85				79,241.85							
Escrow		8,657.00				8,657.00							
Dog Park		43,070.00				43,070.00							
Forfeited Property		7,941.00						7,941.00					
Parking Offenses Adjudication Act		165.00							165.00				
Uniform Fire Safety		641.79				641.79							
Premiums		45,000.00				3,600.00	41,400.00						
Public Defender Fees		2,700.00								2,700.00			
Payroll Deductions Payable		379,049.87				3,205.00							375,844.87
Net Payroll		714,166.26											714,166.26
Due to State of NJ		225.00	225.00										
Due to Current Fund	2,478.25	2,141.94				2,043.92							98.02
Total Disbursements	2,543.65	1,284,381.83	225.00	1,160.92	221.20	140,459.56	41,400.00	7,941.00	165.00	2,700.00			1,090,109.15
Balance December 31, 2020	\$ 610.82	\$ 302,865.46	\$ 164.83	\$ 1,091.06	\$ 27,049.73	\$ 138,228.99	\$ 41,284.14	\$ 2,311.94	\$ 207.02	\$ 5,562.48	\$ 8,540.65	\$ 60,307.08	\$ 18,117.54

# Dog License Fund

# Schedule of Reserve for Animal Control Fund Expenditures For the Year Ended December 31, 2020

Balance December 31, 2019		\$ 396.00
Increased by:		
2020 Dog License Fees Collected	\$ 195.00	
Late Fees	 1.00	
		196.00
Subtotal		592.00
Decreased by:		
Expenditures Under RS4:19-15.11	-	
Due to Current Fund	 86.00	
		 86.00
Balance December 31, 2020		\$ 506.00

# License Fees Collected

<u>Year:</u>		
2018	\$	216.00
2019		290.00
	<u> </u>	
Total	\$	506.00

#### **Trust - Other Funds**

# Schedule of Due to State of New Jersey For the Year Ended December 31, 2020

Balance December 31, 2019	\$	50.00
Increased by: Marriage Licenses Issued		250.00
Subtotal		300.00
Decreased by: Cash Disbursed to State of New Jersey		225.00
Balance December 31, 2020	\$	75.00
	EX	HIBIT B-4
Schedule of Payroll Deductions Payable For the Year Ended December 31, 2020		
Balance December 31, 2019	\$	162.40
Increased by: Payroll Deductions Received		376,264.54
Total		376,426.94
Decreased by: Payroll Deductions Disbursed		375,844.87
Balance December 31, 2020	\$	582.07

#### Trust - Other Funds

# Schedule of Tax Title Lien Payable For the Year Ended December 31, 2020

Balance December 31, 2019	\$	-
Increased by: Tax Redemptions		79,241.85
Subtotal		79,241.85
Decreased by: Disbursements		79,241.85
Balance December 31, 2020	\$	
Schedule of Reserve For Payment of Unemployment Claims For the Year Ended December 31, 2020		XHIBIT B-6
Balance December 31, 2019	\$	18,256.59
Increased by: Employee Withholdings \$ 1,890.4 Interest Earned \$ 361.9		2,252.40
Subtotal		20,508.99
Decreased by: Disbursements		221.20
Balance December 31, 2020	\$	20,287.79
Schedule of Reserve For Flexible Spending Benefits For the Year Ended December 31, 2020	E	XHIBIT B-7
Balance December 31, 2019	\$	470.09
Increased by: Employee Withholdings		999.96
Subtotal		1,470.05
Decreased by: Payment of Flexible Spending Benefits		1,160.92
Balance December 31, 2020	\$	309.13

#### **Trust - Other Funds**

### Schedule of Reserve For Developer's Escrow Deposits For the Year Ended December 31, 2020

Balance December 31,	2019		\$	81,881.18
Increased by: Cash Receipts				14,138.50
	Subtotal			96,019.68
Decreased by: Cash Disbursed				8,657.00
Balance December 31,	2020		\$	87,362.68
			E	(HIBIT B-9
	Schedule of Reserve For Tax Sale F For the Year Ended December 3 <sup>r</sup>			
Balance December 31,	2019		\$	78,507.32
Increased by: Premiums Collected Interest Earned		\$ 7,600.00 176.82		7,776.82
	Subtotal			86,284.14
Decreased by: Payment of Premium	าร			45,000.00

#### **Trust - Other Funds**

# Schedule of Reserve For Shade Tree Commission For the Year Ended December 31, 2020

Balance December 31, 2019		\$	763.79
Increased by:			
Receipts		4,	000.00
Balance December 31, 2020		\$ 4,	763.79
		EXHIB	IT B-11
So	chedule of Reserve For Environmental Fund For the Year Ended December 31, 2020		
Balance December 31, 2020 and 20	19	\$ 5,	161.38
		ЕХНІВ	IT B-12
	Schedule of Reserve For Veteran Affairs For the Year Ended December 31, 2020		
Balance December 31, 2020 and 20	19	<u>\$ 1,</u>	075.12

#### Trust - Other Funds

# Schedule of Reserve For Public Defender For the Year Ended December 31, 2020

Balance December 31, 2019		\$	2,539.09
Balance Beschiber 61, 2010		Ψ	2,000.00
Increased by:			
Receipts from Municipal Court			5,640.00
Subtotal			8,179.09
Cubicital			0,170.00
Decreased by:			
Disbursements			2,700.00
Balance December 31, 2020		\$	5,479.09
			·
		EX	HIBIT B-14
Schedule of Reserv	ve For Police Forfeited Property		
For the Year B	Ended December 31, 2020		
-			
Balance December 31, 2019		\$	9,138.88
Increased by:			
Forfeited Property	\$ 1,084.67		
Interest Earned	29.39		1,114.06
Outstal			40.050.04
Subtotal			10,252.94
Decreased by:			
Disbursements			7,941.00
Balance December 31, 2020		\$	2,311.94
Balainee Becomber 61, 2020		<del></del>	2,011.01
		EX	HIBIT B-15
Schedule of Reserv	ve For Compensated Absences		
	Ended December 31, 2020		
Balance December 31, 2020 and 2019		\$	30,000.00

#### Trust - Other Funds


### Schedule of Reserve For POAA Funds For the Year Ended December 31, 2020

	_
Balance December 31, 2019	\$ 368.68
Increased by:  Receipts from Municipal Court \$ - Interest Earned 3.34	ı
	3.34
Subtotal	372.02
Decreased by: Disbursements	165.00
Balance December 31, 2020	\$ 207.02
Schedule of Reserve For Off Duty Police	EXHIBIT B-17
Schedule of Reserve For Off Duty Police For the Year Ended December 31, 2020	EXHIBIT B-17
-	\$ 58,688.75
For the Year Ended December 31, 2020	
For the Year Ended December 31, 2020  Balance December 31, 2019  Increased by:	\$ 58,688.75
Balance December 31, 2019 Increased by: Receipts	\$ 58,688.75

#### Trust - Other Funds

## Schedule of Reserve For Dog Park For the Year Ended December 31, 2020

Balance December 31	, 2019	\$	-
Increased by:			
Contributions			47,110.00
	Subtotal		47,110.00
Decreased by: Payments			43,070.00
Balance December 31	, 2020	\$	4,040.00
		EXH	HIBIT B-19
	Schedule of Reserve For Uniform Fire Safety For the Year Ended December 31, 2020		
Balance December 31	For the Year Ended December 31, 2020	\$	2,871.50
Balance December 31 Increased by: Receipts	For the Year Ended December 31, 2020	\$	
Increased by:	For the Year Ended December 31, 2020	\$	
Increased by: Receipts	, 2019	\$	2,871.50
Increased by:	, 2019	\$	2,871.50



#### **General Capital Fund**

## **Schedule of Cash - Treasurer**

Balance December 31, 2019		\$ 551,355.25
Receipts: Reserve for Debt Service	\$ 14,028.41	
Due from Current Fund Due to Federal and State Grant Fund	31,305.91 42,158.41	
Due to Current Fund	1,766.92	89,259.65
Total		 640,614.90
Disbursements:		
Improvement Authorizations	168,003.36	
Budget Appropriation - Reserve for Debt	20,000.00	
Due from Current Fund	5,565.00	
Due from Federal and State Grant Fund	3,023.00	
Due to Current Fund	13,657.43	
Due to Federal and State Grant Fund	23,600.00	
		 233,848.79
Balance December 31, 2020		\$ 406,766.11

#### **General Capital Fund**

### Analysis of General Capital Cash and Investments For the Year Ended December 31, 2020

Fund Balance Capital Improvement Fund Due from Current Fund Due to Federal and State Grant Fund Reserve for Debt	\$	79,609.68 17,860.76 (5,767.28) 1,979.87 138,528.41
Improvement Authorizations:		
Ordinance		
<u>Number</u>		
2015-2 Multi-purpose:		
Improvements to Rive	ton park	(9,537.00)
Road Improvements		46,098.22
Acquisition of Street S	igns	10,000.00
Acquisition of Public V	-	187.00
Sewer System-Wide Ii	• •	1,753.61
2016-4 Multi-purpose:	•	,
Acquisition of Comput	er Hardware	1,099.27
Acquisition of Fire Equ		16,740.00
2017-06 Multi-purpose:		,
Acquisition of Street S	afety Signs	6,828.49
Road Improvements	2.0-y -1-g.1-5	137,584.98
•	ncy Back-up Generator	1,207.26
Acquisition of Fire Equ	•	349.71
2018-03 Multi-purpose:	ipmont	043.71
Road Program - Beacl	awood/Homewood	8,390.23
Acquisition of Police E		1,121.00
Acquisition of Sewer E		31,734.56
Acquisition of Fire Equ		48.96
2019-05 Multi-purpose:	ipmont	40.00
Heating System at Pul	olic Works Garage	(5,125.00)
Police Vehicle and So	itware	(70,258.00)
Sewer Tank Housing F		(10,024.10)
Acquisition of Fire Equ	ipment	(7,391.66)
2020-04 Multi-purpose:  Acquisition of Public V	Vorka Equipment	2 215 00
Road Program	701KS Equipment	3,315.00 598.00
Aqusition of a Security	Cameras	233.00
Acquisition of Police E		200.00
Acqusition of Sewer E	quipment	17,000.00
Acqusition of Fire Equ	pment	(7,598.86)
Total	\$	406,766.11

#### **General Capital Fund**

# Schedule of Deferred Charges to Future Taxation - Funded For the Year Ended December 31, 2020

Balance December 31, 2019	\$ 1,860,000.00
Decreased by: Serial Bond Principal Payment	 130,000.00
Balance December 31, 2020	\$ 1,730,000.00

#### **General Capital Fund**

#### Schedule of Deferred Charges to Future Taxation - Unfunded For the Year Ended December 31, 2020

Ordinance		De	Balance		2020	Paid by		D	Balance ecember 31,		nanced by Bond niticpation		ysis of Balance ember 31, 2020	Inexpended nprovement
<u>Number</u>	Improvement Description	De	2019	<u>Au</u>	uthorizations	Budget	Cancelled	D	2020		Notes	<u>E</u>	<u>xpenditures</u>	uthorization
2009-5	2009 Road Program	\$	65,636.32	\$	-	\$ -	\$ 65,636.32	\$	-	\$	-	\$	-	\$ -
2010-4	Various Capital Improvements		57,312.00				57,312.00		-					
2013-5	Various Capital Improvements		23,475.00				23,475.00		-					
2019-05	Various Capital Improvements		370,025.00						370,025.00				92,798.76	277,226.24
2020-04	Various Capital Improvements				425,524.00	 	 		425,524.00				23,735.85	 401,788.15
		\$	516,448.32	\$	425,524.00	\$ 	\$ 146,423.32	\$	795,549.00	\$	-	\$	116,534.61	\$ 679,014.39
									ovement Authori: - Unexpended F	roceeds		nticipatio	n Notes	\$ 679,014.39
											Total			\$ 679,014.39

## BOROUGH OF RIVERTON General Capital Fund

# Statement of Grants Receivable For the Year Ended December 31, 2020

Balance December 31, 2019 and 2020	\$	10,500.00
Analysis of Balance Burlington County Park Development Grant - Memorial Park	<u>\$</u>	10,500.00
	\$	10,500.00

# BOROUGH OF RIVERTON General Capital Fund Schedule of General Serial Bonds

<u>Purpose</u>	Date of <u>Issue</u>	Amount of Original <u>Bonds</u>	Bonds	urities of Outstanding <u>ber 31, 2020</u> <u>Amount</u>	Interest <u>Rate</u>	Balance December 31, <u>2019</u>	<u>lssued</u>	<u>Decreased</u>	Balance December 31, <u>2020</u>
General Bonds of 2018	8/23/2018	\$ 1,995,000	8/1/2021 8/1/2022 8/1/2023 8/1/2024 8/1/2025 8/1/2026 8/1/2027 8/1/2028 8/1/2029	\$ 140,000.00 145,000.00 155,000.00 160,000.00 170,000.00 180,000.00 195,000.00 195,000.00	5.00% 5.00% 5.00% 5.00% 5.00% 5.00% 5.00% 4.00%	\$ 1,860,000.00	\$ -	\$ 130,000.00	\$ 1,730,000.00
			8/1/2030	205,000.00 Total	5.00%	\$ 1,860,000.00		\$ 130,000.00	\$ 1,730,000.00

# BOROUGH OF RIVERTON General Capital Fund Schedule of Improvement Authorizations For the Year Ended December 31, 2020

						2020 Au	uthorizations	Deferred			
Ordinance <u>Number</u>	Improvement Description	<u>Ord</u> <u>Date</u>	<u>dinance</u> <u>Amount</u>		ance r 31, 2019 <u>Unfunded</u>	Capital Improvement <u>Fund</u>	Grant <u>Receivable</u>	Charges To Future Taxation Unfunded	Paid or <u>Charged</u>	Canceled	Balance December 31, 2020 <u>Funded</u> <u>Unfunded</u>
2002-4	Multi-purpose: c. Repairs to Seawall	07/11/02	\$ 16,000.00	\$ 1,211.66	\$ -	\$ -	\$ -	\$ -	\$ -	\$ 1,211.66	\$ - \$ -
2007-3	Multi-purpose: a. Purchase of Police Equipment b. 2007 Road Program d. Office Equipment	05/21/07	153,800.00	591.17 18,316.79 3,681.51						591.17 18,316.79 3,681.51	
2009-5	2009 Road Program	12/12/09	200,000.00		65,636.32					65,636.32	
2010-4	Multi-purpose: c. Improvements to Park	07/14/10	201,875.00		57,312.00					57,312.00	
2011-8	Multi-purpose: c. 2011 Road Program	06/08/11	50,000.00	29,780.00						29,780.00	
2013-5	Multi-purpose: a. Purchase of Loader Bucket b. Imps and Upgrades to WW Treatment Tank c. Acq. of Equipment for Public Works Dept.	05/08/13	15,500.00 30,000.00 15,000.00	215.79	1.36 23,189.97 283.67					217.15 23,189.97 283.67	
2014-8	Multi-purpose: a. Police Vehicles b. Borough Roof and Police Remodeling e. Acquisition of Public Works Equipment f. Acquisition of Fire Truck	06/11/14	68,000.00 38,000.00 43,620.00 450,000.00	471.30 501.05 4,574.53 1,787.00						471.30 501.05 4,574.53 1,787.00	
	Forward			\$ 61,130.80	\$ 146,423.32	\$ -	\$ -	\$ -	\$ -	\$ 207,554.12	\$ - \$ -

# BOROUGH OF RIVERTON General Capital Fund Schedule of Improvement Authorizations For the Year Ended December 31, 2020

						2020 Authorizations							
Ordinance Number	Improvement Description	<u>Or</u> <u>Date</u>	<u>dinance</u> <u>Amount</u>		ance er 31, 2019 <u>Unfunded</u>	Capital Improvement <u>Fund</u>	Grant <u>Receivable</u>	Deferred Charges To Future Taxation <u>Unfunded</u>	Prior Year <u>Encumbrances</u>	Paid or <u>Charged</u>	<u>Canceled</u>	Bala Decembe <u>Funded</u>	ance r 31, 2020 <u>Unfunded</u>
	Continued			\$ 61,130.80	\$ 146,423.32	\$ -	\$ -	\$ -	\$ -	\$ -	\$ 207,554.12	\$ -	\$ -
2015-2	Multi-purpose: b. Improvements to Riverton Park c. Road Improvements d. Acquisition of Street Signs e. Acquisition of Public Works Equipment f. Sewer System-Wide Improvements	05/06/15	\$ 287,500.00 366,675.00 10,000.00 210,500.00 50,000.00	46,098.22 10,000.00 187.00 1,753.61					963.00			963.00 46,098.22 10,000.00 187.00 1,753.61	
016-4	Multi-purpose: b. Acquisition of Computer Hardware e. Acquisition of Fire Equipment	06/08/16	6,000.00 100,000.00	1,099.27 16,740.00								1,099.27 16,740.00	
2017-06	Multi-purpose:  a. Acquisition of Street Safety Signs b. Road Improvements d. Acquisition of Emergency Back-Up Generator e. Acquisition of Fire Equipment	7/12/2017	11,000.00 444,050.00 45,500.00 12,500.00	6,828.49 137,604.98 1,207.26 349.71						20.00		6,828.49 137,584.98 1,207.26 349.71	
2018-03	Multi-purpose:  a. Acquisition of Public Works Equipment b. Road Program - Beachwood/Homewood c. Aqusition of a Police Equipment d. Acqusition of Sewer Equipment e. Acqusition of Fire Equipment	07/17/18	20,200.00 2,847,505.00 10,392.00 212,450.00 15,000.00	8,390.23 1,121.00 103,065.78 48.96					4,861.75 4,350.77	4,861.75 75,681.99		8,390.23 1,121.00 31,734.56 48.96	
2019-05	Multi-purpose: a. Heating System at Public Works Garage b. Police Vehicle and Software c. Sewer Tank Housing Panel d. Acqusition of Fire Equipment	06/16/19	15,000.00 74,500.00 292,000.00 8,000.00	13,375.00	8,875.00 242.00 278,025.00 108.34				47,500.00 7,891.66	47,500.00 23,399.10 7,891.66			8,875.00 242.00 268,000.90 108.34
2020-04	Multi-purpose: a. Acquisition of Public Works Equipment b. Road Program c. Aqusition of a Security Cameras d. Acqusition of Police Equipment e. Acqusition of Sewer Equipment f. Acqusition of Fire Equipment	06/16/20	79,305.00 11,950.00 4,665.00 4,000.00 340,000.00 8,000.00			3,965.00 598.00 233.00 200.00 17,000.00 400.00		75,340.00 11,352.00 4,432.00 3,800.00 323,000.00 7,600.00		4,953.86 11,950.00 3,796.13 7,998.86		233.00	74,351.14 4,432.00 203.87 323,000.00 1.14
	Total			\$ 409,000.31	\$ 433,673.66	\$ 22,396.00	Encumbrances Pay Cash Disbursed Total	<u>\$ 425,524.00</u> yable	\$ 65,567.18	\$ 188,053.35 \$ 20,049.99 168,003.36 \$ 188,053.35	\$ 207,554.12	\$ 281,339.29	\$ 679,214.39
							Fund Balance	for Future Taxation -	Unfunded	<u> </u>	\$ 61,130.80 146,423.32 \$ 207,554.12		

#### **General Capital Fund**


# Statement of Capital Improvement Fund

Balance December 31, 2019	\$ 40,256.76
Increased by: 2020 Budget Appropriation	 40,256.76
Decreased by: Appropriated to Finance Improvement Authorization	 22,396.00
Balance December 31, 2020	\$ 17,860.76

#### **General Capital Fund**

#### Statement of Bonds and Notes Authorized but not Issued

Ordinance <u>Number</u>	Improvement Description	Balance ecember 31, 2019	<u>At</u>	2020 uthorizations	,	Bond Anticipation Notes <u>Issued</u>	De	Balance ecember 31, 2020
2009-5	2009 Road Program	\$ 65,636.32	\$	-	\$	65,636.32	\$	-
2010-4	Multi-Purpose	57,312.00				57,312.00		-
2013-5	Multi-Purpose	23,475.00				23,475.00		-
2019-5	Multi-Purpose	370,025.00						370,025.00
2020-4	Multi-Purpose	 		425,524.00				425,524.00
	Total	\$ 516,448.32	\$	425,524.00	\$	146,423.32	\$	795,549.00

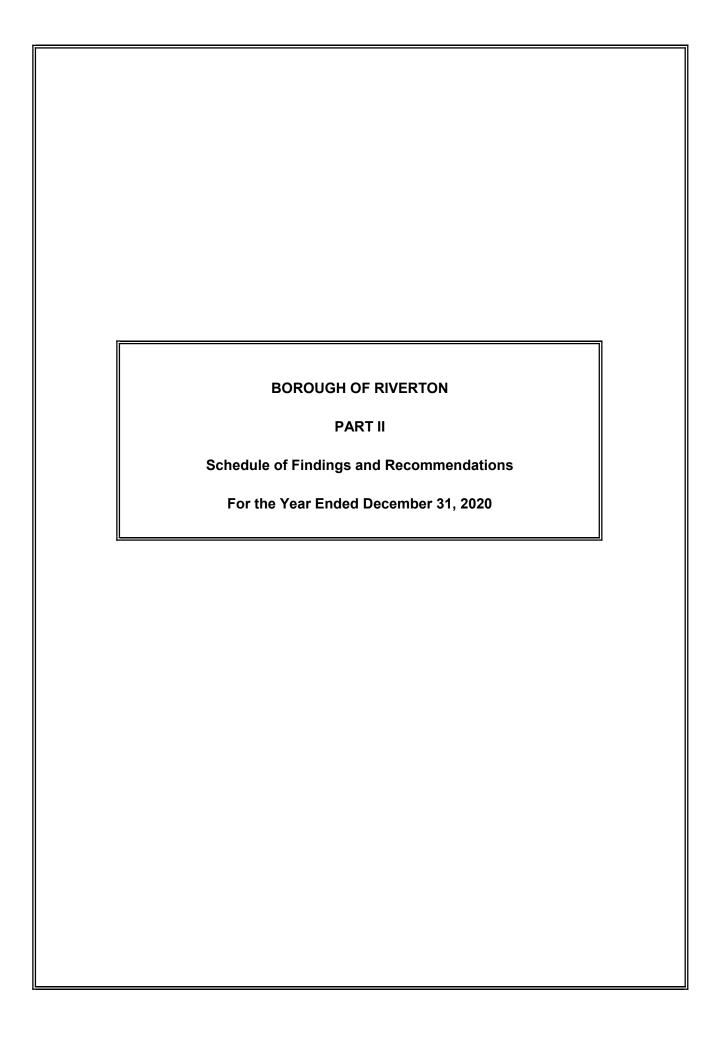


#### **EXHIBIT D-1**

# BOROUGH OF RIVERTON PUBLIC ASSISTANCE FUND

#### Schedule of Cash - Treasurer

	P	P.A.T.F.		
Balance December 31, 2019	\$	740.68		
Increased by Receipts: Interest Earned		2.81		
Total		743.49		
Decreased by Disbursements				
Balance December 31, 2020	\$	743.49		



# BOROUGH OF RIVERTON SCHEDULE OF FINDINGS AND QUESTIONED COSTS FOR THE YEAR ENDED DECEMBER 31, 2020

#### Section 1 -- Summary of Auditor's Results

#### **Financial Statement Section**

Type of auditor's report issued:	Unmodifi	-	
Internal control over financial reporting:			
1) Material weaknesses identified?	yes	X	no
2) Were reportable conditions identified that were not considered to be material weaknesses?	yes	X	none reported
Noncompliance material to financial statements noted?	yes	X	no no
<u>Federal Awards</u> A Federal Single Audit was not required			
State Awards  A State Single Audit was not required			

#### Schedule of Findings and Questioned Costs For the Year Ended December 31, 2020

#### **Schedule of Financial Statement Findings**

This section identifies the reportable conditions, material weaknesses, and instances of noncompliance related to the financial statements that are required to be reported in accordance with *Government Auditing Standards* and with requirements as prescribed by the Division of Local Government Services, Department of Community Affairs, State of New Jersey.

No Findings Identified.

#### Schedule of Findings and Questioned Costs For the Year Ended December 31, 2020

#### Schedule of Federal Awards and State Financial Assistance Findings and Questioned Costs

This section identifies the significant deficiencies, material weaknesses and instances of noncompliance, including questioned costs, related to the audit of major federal and state programs, as required by Title 2 U.S. Code of Federal Regulations Part 200, *Uniform Administrative Requirements, Cost Principles, and Audit Requirements for Federal Awards* (Uniform Guidance) and New Jersey Circular 15-08-OMB.

#### **FEDERAL AWARDS**

A federal single audit was not required.

#### **STATE AWARDS**

A state single audit was not required.

#### Summary Schedule of Prior Year Audit Findings And Recommendations as Prepared by Management

This section identifies the status of prior year findings related to the financial statements and federal and state grant awards that are required to be reported in accordance with *Government Auditing Standards* and New Jersey OMB's Circular 15-08.

#### **FINANCIAL STATEMENT FINDINGS**

There were no financial statement findings in the prior year.

#### FEDERAL AWARDS

A Federal Single Audit was not required.

#### **STATE AWARDS**

A State Single Audit was not required.

#### OFFICIALS IN OFFICE AND SURETY BONDS

The following officials were in office at December 31, 2020:

			A	mount of	Name of Corporate
<u>Name</u>	<u>Title</u>	Term expires	1.	Bond Bond	<u>Surety</u>
Suzanne Cairns Wells	Mayor	12/31/2023			
William Corbi	President of Council	12/31/2021			
Kirk Fullerton	Councilperson	12/31/2022			
Craig Greenwood	Councilperson	12/31/2020			
Laura Major	Councilperson	12/31/2022			
Julie Scott	Councilperson	12/31/2021			
James Quinn	Councilperson	12/31/2020			
Michelle Hack	Borough Clerk and Registrar of				
	Vital Statistics		\$	35,000	(C)
Dawn Bass	Chief Financial Officer			200,000	(B)
Dolores Rosso	Tax Collector			175,000	(B)
Nicole Chicone-Shively	Finance Clerk, Treasurer, and Deputy Registr	ar		175,000	(B)
Roger Fort	Construction Code Official			10,000	(A)
Pete Clifford	Code Enforcement and Zoning Official			10,000	(A)
James Duda	Assessor				
Alaimo Associates	Engineer				
Tom Coleman	Solicitor				

All Bonds were examined and properly executed.

- (A) Selective Insurance Company Employee Dishonesty Coverage
- (B) Selective Insurance Company Separate Surety Bond.
- (C) Penn National Insurance Company Separate Surety Bond.

#### **ACKNOWLEDGMENT**

I express my appreciation for the assistance and courtesies extended to the audit team by the Borough Officials during the course of our audit.

Respectfully submitted,

INVERSO & STEWART, LLC
Certified Public Accountant

Robert P. Inverso

Certified Public Accountant Registered Municipal Accountant